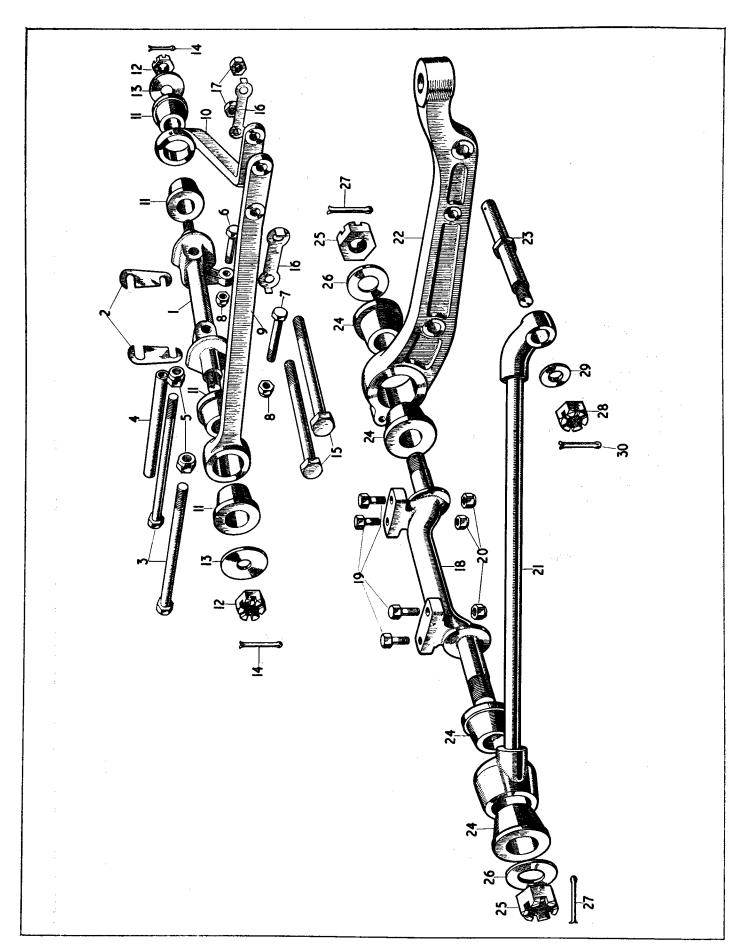
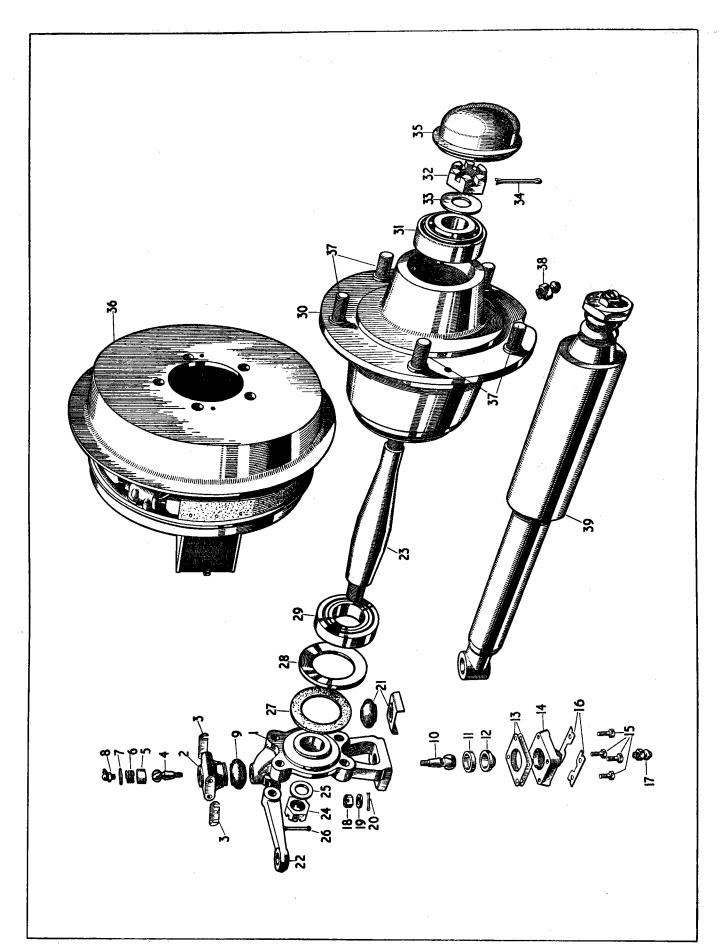
| Part No.                         | Description.  | Plate<br>No.      | No. per<br>Unit.       | Remarks.  |
|----------------------------------|---|-------------------|------------------------|---|
| C.3842                           | FRONT SUSPENSION ASSEMBLY, L.H.   |                   | 1]                     | Fitted from Chassis No.   |
| C.3841                           | FRONT SUSPENSION ASSEMBLY, R.H.   |                   | _ 1                    | 660001 to 660979 670001 to 672048<br>669001 to 669002 679001 to 679621  |
| C.6797                           | FRONT SUSPENSION ASSEMBLY, L.H.   |                   | 1 }                    | Fitted to Chassis No. 660980 and subs. 672049 and subs.   |
| C,6796                           | FRONT SUSPENSION ASSEMBLY, R.H.   |                   | 1                      | 669003 and subs. 679622 and subs. 677001 and subs.  |
| C.3002<br>C.3166/1               | Shaft, supporting Upper Wishbone Levers<br>Shim, Wheel Camber Adjustment, between Shaft   | M.1<br>M.2        | 2<br>As req            | ı'd.  |
| C.3166/2                         | and Chassis Frame ('064")  Shim, Wheel Camber Adjustment, between Shaft   | M.2               | As rec                 | ı'd.  |
| C.3166/3                         | and Chassis Frame ('048") Shim, Wheel Camber Adjustment, between Shaft  | M.2               | As rec                 | 1'd.  |
|                                  | and Chassis Frame ('036")   |                   | 4                      | , <del></del>   |
| NB.150/48D                       | Bolt (Top) securing Upper Wishbone Shafts to<br>Chassis Frame   | M.3               |                        |   |
| C.3164<br>C.8150/9<br>NB.137/10D | Tube, Distance, on Bolts Nut, Self-Locking, on Bolts Bolt (Bottom) securing Upper Wishbone Shafts to Chassis Frame. (If longer Bolt required, use | M.4<br>M.5<br>M.6 | 2<br>4<br>3            |   |
| NB.137/14D                       | NB.137/12D)  Bolt (Bottom) (Long) securing Upper Wishbone Shaft and Idle Lever Bracket to Chassis Frame.  | · M.7             | 1                      |   |
| C.8150/7<br>C.3796               | (If longer Bolt required, use NB.137/16D)  Nut, Self-Locking, on Bolts  Lever, Wishbone, Upper Front  | M.8<br>M.9        | 4 2                    | Fitted from Chassis No. 660001 to 660125 670001 to 670438   |
| C.3797                           | Lever, Wishbone, Upper Rear   | M.10              | 2                      | Fitted from Chassis No. 660001 to 660979 670001 to 672048 669001 to 669002 679001 to 679621                                   |
| C.4739                           | Lever, Wishbone, Upper Front  | •                 | 2                      | Fitted to Chassis No. 660126 and subs. 670439 and subs. 667001 and subs. 677001 and subs.                                     |
| C.4733                           | Lever, Wishbone, Upper Rear   |                   | 2                      | Fitted to Chassis No. 660980 and subs. 672049 and subs. 667001 and subs. 677001 and subs.                                     |
| C.4740<br>NB.137/30D             | Piece, Distance, for Upper Wishbone Lever Bolt, securing Housing and Levers   | • •               | <b>2</b><br><b>4</b> } | Fitted from Chassis No. 660126 to 660979 669001 to 669002 670439 to 672048 679001 to 679621                                   |
| C.3003<br>C.3010/1               | Bush (Metalastik) in Levers Nut, Slotted, securing Levers to Upper Wishbone Shafts  | M.11<br>M.12      | 8 4                    |   |
| C.3193                           | Washer, under Nuts  | M.13              | 4                      | •   |
| L.104/10U<br>NB.137/27D          | Pin, Split, locking Slotted Nuts Bolt, securing Housing and Levers  | M.14<br>M.15      | 4                      | Fitted from Chassis No. 660001 to 660125 670001 to 670438 660980 and subs. 669003 and subs. 667001 and subs. 677001 and subs. |
| C.3007                           | Plate, Locking, on Bolts  | M.16              | 4                      |   |
| NN.137/L<br>C.3019               | Nut, on Bolts Shaft, supporting Lower Wishbone Levers   | M.17<br>M.18      | 4<br>2                 |   |
| NB.137/10D                       | Bolt, securing Lower Wishbone Shafts to Chassis Frame   | M.19              | 4                      |   |
| C.3653                           | Bolt, securing Lower Wishbone Shafts to Chassis   | M.19              | 4                      |   |
| C.8150/7                         | Frame Nut, Self-Locking, on Bolts   | M.20              | 8                      |   |
| C.3013<br>C.3005                 | Lever, Wishbone, Lower Front<br>Lever, Wishbone, Lower Rear, L.H.   | M.21<br>M.22      | 2<br>1                 | SUPERSEDED BY C.4186  |
| C.3017<br>C.4186                 | Lever, Wishbone, Lower Rear, R.H.   |                   | 1                      | SUPERSEDED BY C.4187<br>SUPERSEDES C.3005   |
| C.4187                           | Lever, Wishbone, Lower Rear, L.H.<br>Lever, Wishbone, Lower Rear, R.H.  |                   | 1                      | SUPERSEDES C.3017   |
| C.3018<br>C.3021                 | Pin, in Lower Rear Wishbone Levers  Bush in Levers  | M.23<br>M.24      | 2<br>8                 |   |
| C.3010/2                         | Nut, Slotted, securing Levers to Lower Wishbone   | M.25              | 4                      |   |
|                                  | Shafts  |                   |                        |   |

| Part No.                     | Description.  | Plate<br>No. | No. per<br>Unit. Remarks.   |
|------------------------------|---|--------------|---|
|                              | FRONT SUSPENSION ASSEMBLY (con  | tinued)      |   |
| 105/12U                      | Pin, Split, locking Nuts  | M.27         | 4   |
| NN.756/L                     | Nut, securing Front Lower Wishbone Levers to<br>Lower Rear Wishbone Pins  | M.28         | 2   |
| .3004/2                      | Washer under Nuts   | M.29         | 2   |
| .104/10U                     | Pin, Split, locking Nuts  | M.30         | 2   |
| .3606                        | Carrier, L.H. Stub Axle   | N.1          | 1   |
| .3009                        | Carrier, R.H. Stub Axle   | NI O         | 1 NOT SUPPLIED SERADATELY   |
| :.3006<br>:.3169             | Housing, Ball-joint, at top of Carrier  Shim, Wheel Castor Adjustment, between Housing and Rear Upper Wishbone Levers | N.2<br>N.3   | 2 NOT SUPPLIED SEPARATELY As req'd.   |
| .3031                        | Ball-Pin, in Upper Ball-Joint Housing   | N.4          | 2   |
| .3032                        | Socket, over Ball-Pin   | N.5          | NOT SUPPLIED SEPARATELY   |
| .635                         | Spring in Socket  | N.6          | 2   |
| 3034<br>3362                 | Plate, Cover, over Socket   | N.7<br>N.8   | 2 J<br>3 . <b>2</b>   |
| .3020                        | Nipple, Grease, in Cover Plate Seal (Rubber) between Ball-Joint Housing and Stub Axle Carrier                         | N.9          | 2   |
| .3625                        | Nut, Slotted, securing Ball-Pin to Stub Axle<br>Carrier   |              | 2   |
| .3004/4                      | Washer under Nuts   |              | 2 Fitted from Chassis No. 660001 to 660226  |
| .103/7U                      | Pin, Split, locking Slotted Nuts  |              | <sup>2</sup>  |
| 2.3030                       | Ball-Joint Assembly (comprising C.3006, C.3031, C.3032, C.635, C.3034, C.3362, C.3020, C.3004/4 and C.3625)           |              | NOW SUPERSEDED BY C.4498  |
| .4498                        | Ball-Joint Ássy. (comprising C.3006, C.4499, C.3032, C.635, C.3034, C.3362, C.3020, FW.108/T                          |              | 2   |
| IN.750/L                     | NN.750/L) Nut, Slotted, securing Ball-Joint Assy. to Stub Axle Carrier  |              | Fitted from Chassis No.  2 660227 to 661032 669001 to 669002 670760 to 673022 679001 to 680192                      |
| W.108/T                      | Washer, Plain, under Nuts   |              | 2   |
| .104/10U                     | Pin, Split, locking Slotted Nuts  |              | 2)  |
| .7378                        | Ball-Joint Assembly   |              | 2 Fitted to Chassis No.   |
| IN.750/L                     | Nut, Slotted, securing Ball-Joint   |              | 2 661033 and subs. 669003 and subs.   |
| W.108/T<br>.104/10U          | Washer, Plain, under Nuts   |              | 2 673023 and subs. 680193 and subs. 2 667001 and subs. 677001 and subs.   |
| .3022                        | Pin, Split, locking Slotted Nuts Ball-Pin, Lower, in Housing on Stub Axle Carrier                                     | N.10         | 2 J 667001 and subs. 677001 and subs. 2 Fitted from Chassis No.   |
|                              | Daniel III, 2000, in violonig on olds / wid daniel  | 14.10        | 660001 to 660086<br>670001 to 670313  |
| .3024                        | Spigot over Ball-Pin  | N.11         | 2   |
| .3025                        | Socket, supporting Lower Ball-Pin   | N.12         | 2 Fitted from Chassis No. 660001 to 660086 670001 to 670313   |
| .3026                        | Shim ('004") between Housing and Ball Socket  | N.13         | As req'd.   |
| .3023                        | Cap Cap, containing Ball Socket   | N.14         | 2 Fitted from Chassis No. 660001 to 660086  |
|                              |   |              | 670001 to 670313  |
| S.137/9H                     | Screw, Set, securing Cap to Housing   | N.15         | 8   |
| .3028                        | Plate, locking Setscrews  | N.16         | 4   |
| .3362                        | Nipple, Grease, in Ball Socket Cap  | N.17         | 2 Fitted from Chassis No.<br>660001 to 660086<br>670001 to 670313   |
| E749                         | Dell Din Lauren in Marring on Cont. Anda Commission   |              | 2   Fitted to Chassis No.   |
| :.5742<br>:.4714<br>:.3023/1 | Ball-Pin, Lower, in Housing on Stub Axle Carrier Socket, supporting Lower Ball-Pin Cap, containing Ball Socket        | ,            | 669001 and subs. 679001 and subs. 660087 and subs. 670314 and subs. 677001 and subs.                                |
|                              |   |              | Also to 660061, 660071, 660076, 66007<br>660079, 660080, 660082, 660085<br>670193, 670237, 670246, 670248, 67025    |
|                              |   |              | 670255, 670256, 670259, 670260, 67026<br>670267, 670268, 670270, 670271, 67027<br>670275 to 670283, 670285 to 67029 |
|                              |   |              | 670296 to 670299, 670301 to 670312  |

| Part No.  | Description.  | Plate<br>No.                                 | No. per<br>Unit. Remarks.   |
|---|---|--|---|
|   | FRONT SUSPENSION ASSEMBLY (contin   | ued)   |   |
| NN.756/L  | Nut, securing Ball-Pin to Lower Rear Wishbone   | N.18   | 2   |
| C.3004/2<br>L.104/10U<br>C.3029   | Lever  Washer under Nut  Pin, Split, locking Nut  Seal Assembly, between Ball-Pin Housing and Lower Rear Wishbone Lever   | N.19<br>N.20<br>N.21                         | 2<br>2<br>2   |
| C.3818<br>C.3890<br>C.3889  | Screw, securing Seal Brake Assembly, Front L.H. Brake Assembly, Front R.H.  |  | 8 1 Fitted from Chassis No. 1 660001 to 660556 670001 to 671096   |
| C. <del>4</del> 816<br>C. <del>4</del> 817  | Brake Assembly, Front R.H. Brake Assembly, Front L.H.   |  | 1 Fitted to Chassis No.<br>1 660557 to 660979 669001 to 66900<br>671097 to 672048 679001 to 67962           |
| C.6667  | Brake, Assembly, Front R.H.   |  | 1 Fitted from Chassis No.   |
| C.6668  | Brake, Assembly, Front L.H.   |  | 660980 to 661086 669003 to 66903<br>1 672049 to 674075 679622 to 68120<br>667001 only 677001 to 67749       |
| C.7824  | Brake, Assembly, Front R.H.   |  | 1 Fitted from Chassis No.<br>661087 and subs. 669034 and subs   |
| C.7825  | Brake, Assembly, Front L.H.   |  | 1 674076 and subs. 681207 and subs<br>667002 and subs. 677492 and subs                                      |
| C.3046<br>C.3045  | Arm, Steering, L.H. Arm, Steering, R.H.   | N.22   | 1 Fitted from Chassis No.<br>1 660001 to 660125<br>670001 to 670438   |
| C.3046/1<br>C.3045/1  | Arm, Steering, L.H.<br>Arm, Steering, R.H.  | •  | 1 Fitted to Chassis No. 1 660126 and subs. 669001 and subs 670439 and subs. 679001 and subs 667001 and subs |
| NB.143/25D  | Bolt, securing Brake Assemblies and Steering Arms   |  | 4   |
| NB.143/16D  | to Stub Axle Carriers  Bolt, securing Brake Assemblies to Stub Axle   |  | 4   |
| C.3625<br>C.3004/4<br>L.103/7U<br>C.3008<br>C.3010/2<br>C.3114<br>L.105/14U<br>C.615<br>C.614 | Carrier Nut on Bolts Washer under Nuts Pin, Split, locking Nuts Shaft, Stub Axle Nut, securing Stub Axle Shaft to Carrier Washer under Nuts Pin, Split, locking Nuts Retainer, Grease (Felt) on Stub Axle Shafts Plate, Cover, over Grease Retainer | N.23<br>N.24<br>N.25<br>N.26<br>N.27<br>N.28 | 8<br>8<br>8<br>2<br>2<br>2<br>2<br>2<br>2   |
| C.3011<br>C.3037<br>C.3012<br>C.3010/1  | Bearing, Inner, for Hub (Timken 14138/14276) *Hub, Front (complete with Studs) Bearing, Outer for Hub (Timken 09067/09195) Nut, securing Hubs and Bearings to Stub Axle   | N.29<br>N.30<br>N.31<br>N.32                 | 2<br>2<br>2<br>2  |
| C.1380<br>104/10U<br>C.3039<br>C.7228   | Shafts Washer, "D," under Nuts Pin, Split, locking Nuts *Cap for Hub *Brake-Drum, Front   | N.33<br>N.34<br>N.35<br>N.36                 | 2<br>2<br>2<br>2  |
| C.3078<br>C.3040  | Screw, Set, locating Brake Drum on Hubs *Stud in Hubs   | N.37   | 10  |
| C.3041<br>C.3044  | *Nut, securing Wheel and Brake Drum to Hubs<br>*Nipple, Grease, on Hubs   | N.38   | 10 2  |
| C.3035  | Absorber, Shock, Front (Newton)   | N.39   | 2 Fitted from Chassis No. 660001 to 660979 669001 to 669002 670001 to 672048 679001 to 679621               |
| C.7183  | Absorber, Shock, Front (Newton)   |  | 2 Fitted to Chassis No. 660980 and subs. 669003 and subs 672049 and subs. 679622 and subs.                  |
|   | NOTE.—Items marked * are for use with "Disc" Type Road Wheels only.   |  | C. C  |
| C. <b>3447</b>  | ANTI-ROLL BAR   | P.1  | 1 Fitted from Chassis No. 660001 to 661004 669001 to 669002 670001 to 672669 679001 to 679896               |

| Part No.                | Description.   | Plate<br>No. | No. per<br>Unit. | Remarks.  |
|-------------------------|--|--------------|------------------|---|
| C.7220                  | ANTI-ROLL BAR  |              | 1                | Fitted to Chassis No. 661005 and subs. 672670 and subs. 679897 and subs.  |
| C.3056                  | Bearing (Rubber) on Anti-Roll Bar  | P.2          | 2                | 667001 and subs. 677001 and subs. Fitted from Chassis No. 660001 to 661004 669001 to 669002   |
| C.4349                  | Bearing (Rubber) on Anti-Roll Bar  |              | 2                | 670001 to 672669 679001 to 679896  Fitted to Chassis No. 661005 and subs. 672670 and subs. 677897 and subs. 667001 and subs. 677001 and subs. |
| C.3054                  | Bracket, over Bearings   | P.3          | 2                | 607001 and subs.  |
| NB.137/6D               | Bolt, securing Bearing Bracket to Support Bracket on Chassis Frame   | P.4          | 4                |   |
| NN.137/L<br>FG.106/X    | Nut on Bolt<br>Washer, Spring, under Nuts  | P.5          | 4                |   |
| C.3049                  | Link for Anti-Roll Bar   | P.6          | 2                |   |
| C.3050                  | Bush in Link Boss  | P.7          |                  |   |
| C.3337<br>L.105/10U     | Washer on each side of Link Boss Pin, Split, retaining Link on Anti-Roll Bar   | P.8<br>P.9   | 4 2              |   |
| C.793                   | Washer (Lower) on Link Shaft   | P.10         | 2                | ·   |
| C.3053                  | Buffer (Rubber) on each side of Anchor Bracket Flange  | P.11         | 4 ,              | t = t + t   |
| C.3052<br>NN.743/L      | Washer (Upper) on Link Shaft Nut, Slotted, securing Link to flange of Anchor   | P.12<br>P.13 | 2 2              |   |
| L.103/8U                | Bracket Pin, Split, locking Nut  | P.14         | 2                |   |
| C.3058                  | Bracket, Anchor, L.H.  | P.15         | 1                |   |
| C.3057<br>NB.137/16D    | Bracket, Anchor, R.H. Bolt, securing Anchor Bracket to Bottom Rear   | P.16         | 1<br>2           |   |
| NN.137/L                | Wishbone Lever<br>Nut on Bolt  | P.17         | 2                |   |
| FG.106/X                | Washer, Spring, under Nut  | ••••         | 2                |   |
| C.3168                  | TORSION BAR, L.H.  | P.18         | 1                |   |
| C.3167                  | TORSION BAR, R.H.  | •            | 1                |   |
| C.3047<br>C.3060        | Flange for Torsion Bar Bolt, securing Torsion Bar Flange to Rear Lower Wishbone Lever                                      | P.19         | 2<br>2           |   |
| NN.756/L                | Nut on Bolt  |              | 2                |   |
| C.3004/2                | Washer under Nut   |              | 2<br>2           | · 6   |
| L.104/10U<br>NS.137/14F | Pin, Split, Locking Nut Screw, Set, securing Torsion Bar Flange to Rear Lower Wishbone Lever                               |              | 2                |   |
| FG.106/X<br>C.3462      | Washer, Spring, on Setscrews Lever, adjusting L.H. Torsion Bar   | P.20         | 2                |   |
| C.3461                  | Lever, adjusting R.H. Torsion Bar  | P.21         | 1                |   |
| NB.137/19D              | Bolt, locating Adjusting Levers on rear end of Torsion Bars  | F.21         | 2                |   |
| BD.541/1                | Washer, Special, on Locating Bolts   | P.22         | 2<br>2           |   |
| NN.137/L<br>FG.106/X    | Nut on Bolts<br>Washer, Spring, under Nuts   | P.23         | 2                |   |
| C.3096                  | Bolt, between Re-Action Bracket and Adjusting Lever  | P.24         | 2                |   |
| C.3098                  | Trunnion on Adjusting Bolt   | P.25         | 2                |   |
| C.3097<br>NB.131/13D    | Nut, adjusting Torsion Bars Bolt, clamping Adjusting Lever to Re-Action  | P.26<br>P.27 | 2<br>2           |   |
| C.726                   | Bracket Washer, Shakeproof, on Clamp Bolts   | P.28         | 2                |   |
| 0.720                   | , ,  | ****         | _                |   |
|                         | THE FOLLOWING ITEMS ARE REQUIRED FOR "SPECIAL EQUIPMENT" MODELS (i.e., Cars bearing the prefix "S" to the Chassis number.) |              |                  |   |
| C.6020                  | Hub, R.H. Front  |              | 1 1              |   |
| C.6021                  | Hub, L.H. Front  |              | 1                |   |
| C.1102<br>C.1103        | Hub Cap, R.H.<br>Hub Cap, L.H.   |              | . 1              |   |
| C.3076                  | Nipple, Grease, for Front Hub Bearings   |              | 2                |   |
| C.6024                  | Brake Drum, Front  |              | 2                |   |
| NN.143/L                | Nut for Hub Studs<br>Washer, Spring, under Nuts  |              | 10<br>10         |   |
| C.1096/1<br>C.6277      | Stud in Hubs   |              | 10               |   |
| C.5719                  | Torsion Bar, R.H.  |              | 1                |   |
| C.5720                  | Torsion Bar, L.H.  |              | 1                |   |





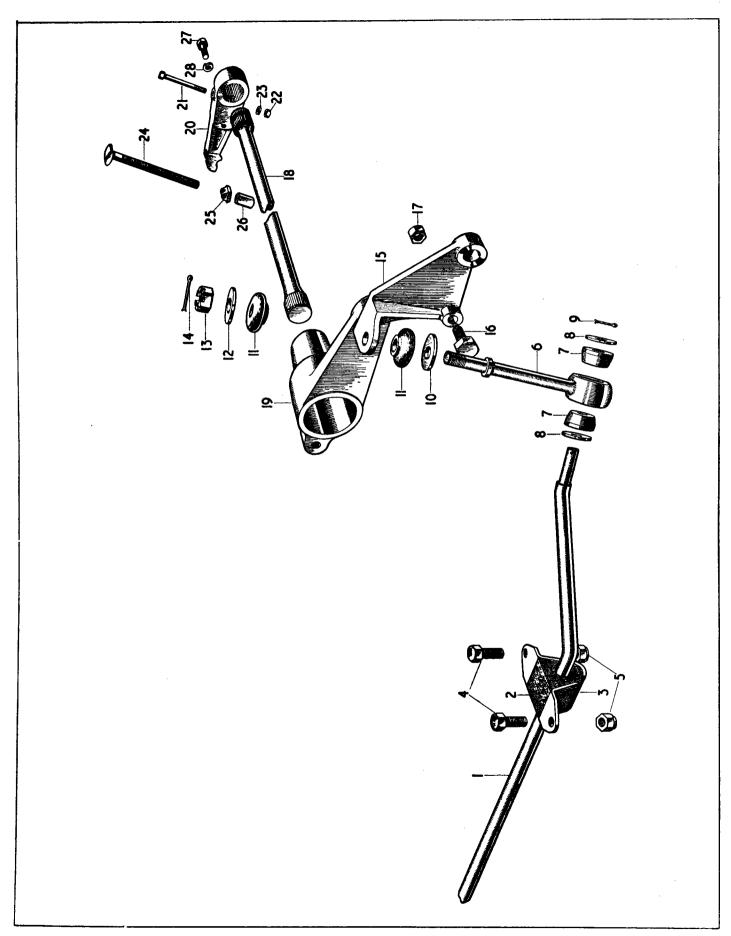


PLATE P.

## **ROAD WHEELS**

| Part No.   | Description.  | Plate<br>No. | No. per<br>Unit.                               | Remarks.   |
|--|---|--------------|--|--|
| C.3105   | ROAD WHEEL (DISC)   |              | 5  | Fitted from Chassis No. 660001 to 661041 669001 to 669002 670001 to 673297 679001 to 680476                |
| C.6749   | ROAD WHEEL (DISC) (5½K RIM) (LP.664)  |              | 5  | Fitted to Chassis No. 661042 and subs. 663298 and subs. 680477 and subs. 667001 and subs. 677001 and subs. |
| C.6838   | ROAD WHEEL (WIRE SPOKE) (X.445A)  |              | 5  | FITTED TO SPECIAL EQUIPMENT  |
| C.5602<br>C.5603<br>C.5604                               | Spoke (Long) at front of Wire Wheel Spoke (Short) at rear of Wire Wheel Nipple for Spokes   |              | 90<br>180<br>270                               | MODELS   |
| C. <b>37</b> 60  | OUTER COVER (DUNLOP ROADSPEED 6.00"×16")  |              | 5  |  |
| C.6649   | OUTER COVER (DUNLOP RACING $6.00'' \times 16''$ )   |              | 5  | SUPPLIED TO SPECIAL ORDER ONLY   |
| C.3761   | INNER TUBE (DUNLOP 6.00"×16")   |              | 5  |  |
| C.6650   | INNER TUBE (DUNLOP RACING 6.00"×16")  |              | 5  | SUPPLIED TO SPECIAL ORDER ONLY   |
| C.3243   | WHEEL DISC  |              | 4  | FOR USE WITH "DISC" WHEELS   |
| C.3367   | BADGE FOR WHEEL DISC  |              | 4  |  |
| AN.104/L<br>C.736  | Nut, securing Badge to Wheel Discs Washer, Shakeproof, under Nuts   |              | 8<br>8   |  |
| C.3041   | Nut, securing Road Wheels to Hub Studs  |              | 20   |  |
|  | BALANCE-WEIGHT FOR ROAD WHEELS  |              |  |  |
| C.3985<br>C.3986<br>C.3987<br>C.3988<br>C.3989<br>C.3990 | Balance-Weight (½ oz.) Balance-Weight (1 oz.) Balance-Weight (1½ ozs.) Balance-Weight (2 ozs.) Balance-Weight (2½ ozs.) Balance-Weight (3 ozs.) |              | As rec<br>As rec<br>As rec<br>As rec<br>As rec | i'd.<br>i'd.<br>i'd.<br>i'd.   |
| C.1102   | HUB CAP, R.H.   |              | 2 }  | FOR USE WITH "WIRE" WHEELS   |
| C.1103   | HUB CAP, L.H.   |              | 2 ]  |  |