art No.	Description	Plate No.	No. per Unit	Remarks
.7520	R.H. FRONT SUSPENSION ASSEMBLY		i	1
				REQUIRED WHEN DISC ROAD
.7521	L.H. FRONT SUSPENSION ASSEMBLY		ł	WHEELS ARE FITTED.
.7603	R.H. FRONT SUSPENSION ASSEMBLY		1	<b>}</b>
.7604	L.H. FRONT SUSPENSION ASSEMBLY		1.5	REQUIRED WHEN WIRE SPOKE ROAD WHEELS ARE FITTED.
.8123	Shaft, supporting Upper Wishbone Levers	V.1	2	
.4739	Wishbone Lever, Upper Front	V.2 V.3	2	
4733 3003	Wishbone Lever, Upper Rear Bush (Metalastik) at each side of "eye" in Wish-	V.4	8	
3010/1	bone Levers Nut, securing Upper Wishbone Levers to Shafts	V.5	4	
3193	Washer, Special, under Nuts	V.6 V.7	4	
04/10U /378	Pin, Split, securing Slotted Nuts Ball Joint Assembly between Upper Wishbone Levers and Stub Axle Carriers	V./ V.8	2	
3362/1 3020	Nipple, Grease, on Upper Ball Joints Seal, between Housing of Upper Ball Joints and	V.9 V.10	2 2	
3169	Stub Axle Carriers Shim, between Upper Ball Joint and Wishbone	V.11	As req'd	
B.137/27D	Levers, for Wheel Castor Adjustment Bolt, securing Upper Ball Joints and Wishbone Levers	V.12	4	
3007	Lock-Plate, on Bolts	V.13	4	
I.137/L I.750/L	Nut on Bolts Nut, securing Upper Ball Joints to Stub Axle Carrier	V.14 V.15	4 2	
V.108/T	Washer, Plain, under Nuts	V.16	2	
04/10U	<b>Pin,</b> Split, securing Nuts <b>Carrier</b> for R.H. Stub Axle	V.17 V.18	2	
009 606	Carrier for L.H. Stub Axle	1.10	i	
3467	Steering Arm, R.H.	V.19	1	
3468 3.143/25D	Steering Arm, L.H. Bolt, securing Steering Arms and Brake Assemblies to Stub Axle Carrier		4	
3625	Nut, on Bolts	V.21	4	
3004/4 03/7U	Washer, under Nuts Pin, Split, securing Nuts	V.22 V.23	4	
008	Shaft, Stub Axle	W.I	2	
15	Grease Retainer (Felt) on Stub Axle Shafts	W.2 W.3	2	
14 011	Plate, Cover, for Grease Retainers Bearing, Inner, for Hub (Timken 14138/14276)	W.4	2	
012	Bearing, Outer, for Hub (Timken 09067/09165)	W.5	2	
037	Hub, Front (complete with Studs)	W.6 W.7	2 10	REQUIRED WHEN DISC ROAD
8040 8039	Stud, for Front Hubs Cap for Front Hubs	W.8	2	WHEELS ARE FITTED.
1044/ I	Nipple, Grease, in Front Hubs (Tec. NA.6656)	W.9	2	ſ
5020 5021	Hub, R.H. Front Hub, L.H. Front	W.10		
5277	Stud for Front Hubs	W.[]	IÒ	REQUIRED WHEN WIRE SPOKI
102	Cap for R.H. Front Hub	W.12	l I	ROAD WHEELS ARE FITTED.
103 1076/1	<b>Cap</b> for L.H. Front Hub <b>NIppie,</b> Grease, in Front Hubs (Tec. NA.6658)	W.13	2	J
1.756/L	Nut, securing Hubs to Stub Axle Shafts	W.14	2	-
400	"D" Washer under Nuts Pin, Split, securing Nuts	W.15 W.16	2 2	
04/10U 324	Ball-Pin at bottom of Stub Axle Carriers	W.17	2	
024	Spigot over Ball Pins	W.18	2	~
3025 3026/1	Socket (Morganite) supporting Lower Ball Pins Shim, between bottom of Stub Axle Carriers and Cans	W.19 W.20	2 As req'd	
3023	Caps <b>Cap, containing Ball Socket</b>	W.21	2	
5.137/9H	Screw, Set, securing Caps to Stub Axle Carriers	W.22	8 4	
3028 3362/1	Lock Plate for Setscrews Nipple, Grease, in Caps (Tec. NA.6674)	W.23 W.24	2	
10182	Wishbone Lever Assembly, R.H. Lower	W.25	Ĩ	Comprising parts listed on page 70.
10183	Wishbone Lever Assembly, L.H. Lower		1	J Pariso notes on hafe to

Part No.	Description	Plate No.	No. per Unit	Remarks	
C.10182	R.H. LOWER WISHBONE ASSEMBLY	W.25	1		
C.10183	L.H. LOWER WISHBONE ASSEMBLY		I		
C.3013	Wishbone Lever, Lower Front	W.26	2		
C.4804	Wishbone Lever, R.H. Lower Rear	W.27	1		
C.4805	Wishbone Lever, L.H. Lower Rear		1		
C.3018	Pin, for fixing of Lower Wishbone Levers and Front Shock Absorbers	W.28	2		
NN.756/L	Nut, securing Lower Wishbone Levers to Pins	W.29	2		
C.794	Washer, Special, under Nuts	W.30	2		
L.104/10U	Pin, Split, securing Nuts	W.31	2 2		
C.30/9	Shaft, supporting Lower Wishbone Levers	W.32	2		
C.3021	Bush (Metalastik) in "eye" ends of Lower Wish- bone Levers	W.33	8		
C.3010/2	Nut, securing Lower Wishbone Levers to Shafts	W.34	4		
C.3114	Washer, Special, under Nuts	W.35	4		
L.105/12U	Pin, Split, securing Nuts	W.36	4		
C.8325	Gaiter (Rubber) for Lower Ball Pins	W.37	2		
C.8466	Retainer inside Gaiter	W.38	2		
C.8326	Plate, securing Gaiter to Stub Axle Carrier	W.39	2		
C.8327	Clip, retaining Gaiter on Plate	W.40	2		
C.3818	Screw, Shakeproof, securing Retaining Plate to Stub Axle Carrier		8		

### FIXINGS, ETC., FOR FRONT SUS-PENSION

C.9755	Packing Piece, between Upper Wishbone Shaft and Chassis Frame, for adjustment of Wheel Camber	4
C.3166/1	Shim, between Upper Wishbone Shaft and Chassis Frame, for adjustment of Wheel Camber (.064" thick)	As req'd
C.3166/2	Shim, between Upper Wishbone Shaft and Chassis Frame, for adjustment of Wheel Camber (.048" thick)	As req'd
C.3166/3	Shim, between Upper Wishbone Shaft and Chassis Frame, for adjustment of Wheel Camber (.036" thick)	As req'd
C.8060	Bolt, securing Upper Wishbone Shaft at top, to Chassis Frame	4
C.8150/9	Nut, Self-Locking, on Bolts	4
NB.137/14D	Bolt, securing Upper Wishbone Shaft at bottom, to Chassis Frame	4
C.8150/7	Nut, Self-Locking, on Bolts	4
NB.137/10D	Bolt, securing Lower Wishbone Shaft to Chassis Frame	4
C.3653	Bolt, securing Lower Wishbone Shaft to Chassis Frame	4
C.8150/7	Nut, Self-Locking, on Bolts	8
C.3010/2	Nut, securing Stub Axle Shafts to Carriers	2
C.3114	Washer, Special, under Nuts	2
L.105/12U	Pin, Split, securing Nuts	2
NN.756/L	Nut, securing Hubs to Stub Axle Shafts	2
C.3400	"D" Washer under Nuts	8 2 2 2 2 2 2 2 2
L.104/10U	Pin, Split, securing Nuts	2
NN.756/L	Nut, securing Lower Rear Wishbone Levers to Lower Ball Pins	2
C.794	Washer, Special, under Nuts	2
L.104/10U	Pin, Split, securing Nuts	2

.

Part No.	Description	Plate No.	No. per Unit	Remarks
C.7824	R.H. FRONT BRAKE ASSEMBLY (LOCKHEED 35428)	·	I	
C.7825	L.H. FRONT BRAKE ASSEMBLY (LOCKHEED 35429)		Ĩ	
NB.143/16D	Bolt, securing Front Brake Assemblies to Stub Axle		4	
C.3625	Carriers Nut on Bolts		4	
C.3004/4 L.103/7U	Washer under Nuts Pin, Split, securing Nuts		4 4	
C.7228	FRONT BRAKE DRUM		2	)
				REQUIRED ONLY WHEN DISC
C.3078 C.3041	Screw, Set, locating Brake Drums on Front Hubs Nut, securing Road Wheels to Front Hubs		4 10	ROAD WHEELS ARE FITTED.
C.6024	FRONT BRAKE DRUM		2	REQUIRED ONLY WHEN WIR
NN.143/L C.1096/1	Nut, securing Brake Drums to Front Hubs Washer, Spring, under Nuts		10 10	SPOKE ROAD WHEELS ARI
C.7220	ANTI-ROLL BAR	X.I	I	
C.4349	Bearing (Rubber) for Anti-Roll Bar	X.2	2 2	
C.3054 NB.137/6D	Bracket holding Rubber Bearings Bolt, securing Bearing Brackets to Chassis Frame	X.3 X.4	4	
NN.137/L FG.106/X	Nut on Bolts Washer, Spring, under Nuts	X.5 X.6	4 4	
C.3049	LINK AT EACH END OF ANTI-ROLL BAR	X.7	2	
C.3050	Bush (Rubber) in '' eye '' end of Link	X.8	4	
C.3337 L.105/10U	Washer, Special, behind Rubber Bushes Pin, Split, securing Link on Anti-Roll Bar	X,9 X.10	4	

Part No.	Description	Plate No.	No. per Unit	Remarks	
C.3057	BRACKET, ANCHORING LINK TO R.H. LOWER REAR WISHBONE LEVER		I		
C.3058	BRACKET, ANCHORING LINK TO L.H. LOWER REAR WISHBONE LEVER	X.II	I		
NB.137/16D	Bolt, securing Anchor Brackets to Lower Rear Wishbone	X.12	2		
NN.137/L FG.106/X	Levers Nut on Bolts Washer, Spring, under Nuts	X.13 X.14	2 2		
C.3053	RUBBER BUFFER AT TOP OF LINK	X.15	4		
C.793 C.3052 NN.743/Ł L.103/8U	Washer, Special, under Lower Buffer Washer, Special, at top of Upper Buffer Nut, securing Links to Anchor Brackets Pin, Split, securing Nuts	X.16 X.17 X.18 X.19	2 2 2 2		
C.5719	R.H. TORSION BAR		I		
C.5720	L.H. TORSION BAR	X.20	I		
C.3047	FLANGE FOR FRONT END OF TOR- SION BARS	X.2I	2		
C.3060 NN.756/L C.794 L.104/10U NS.137/14F FG.106/X	Bolt, securing Flanges to Lower Rear Wishbone Levers Nut on Bolts Washer, Special, under Nuts Pin, Split, securing Nuts Screw, Set, securing Flanges to Lower Rear Wishbone Levers Washer, Spring, on Setscrews		2 2 2 2 2 2 2 2 2		
C.3461	LEVER, FOR ADJUSTMENT OF TEN- SION ON R.H. TORSION BAR		i.		

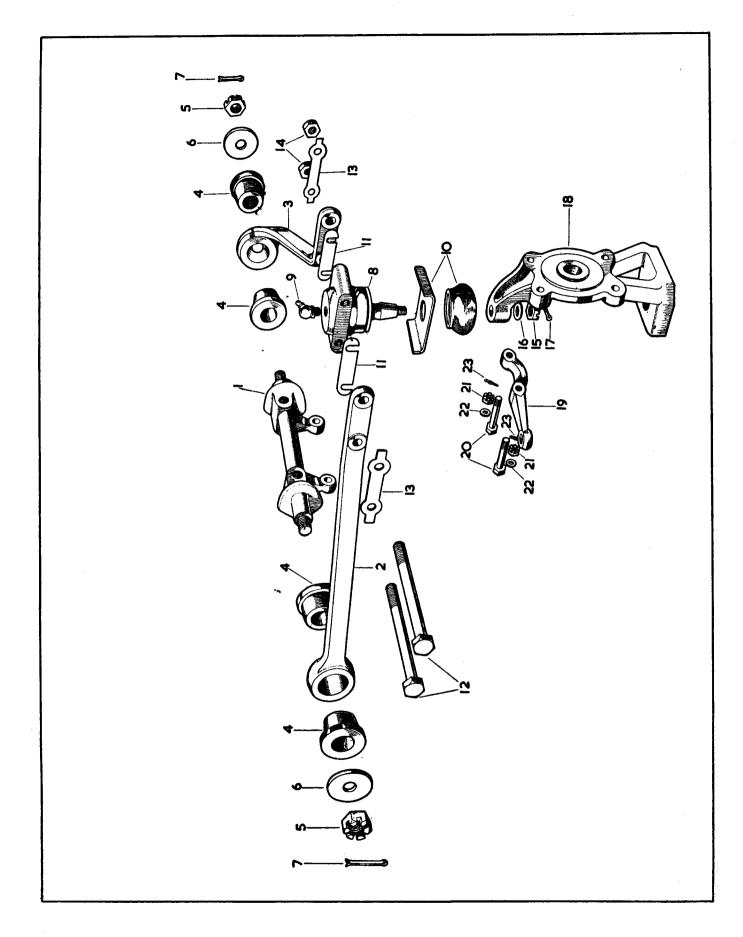
Part No.	Description	Plate No.	No. per Unit	Remarks	
C.3462	LEVER, FOR ADJUSTMENT OF TEN- SION ON L.H. TORSION BAR	X.22	1		
NB.137/19D	Bolt, locating Adjusting Levers on rear end of Torsion Bars	X.23	2		
BD.541/1	Washer on Locating Bolts	X.24	2		
NN.137/L	Nut on Bolts	X.25	ī		
FG.106/X	Washer, Spring, under Nuts	X.26	2		
NB.131/13D	Bolt, clamping Adjusting Levers to Chassis Frame	X.27	2		
NN.137/L	Nut on Clamp Bolts		2		
C.726	Washer, Shakeproof, under Nuts	X.28	2		

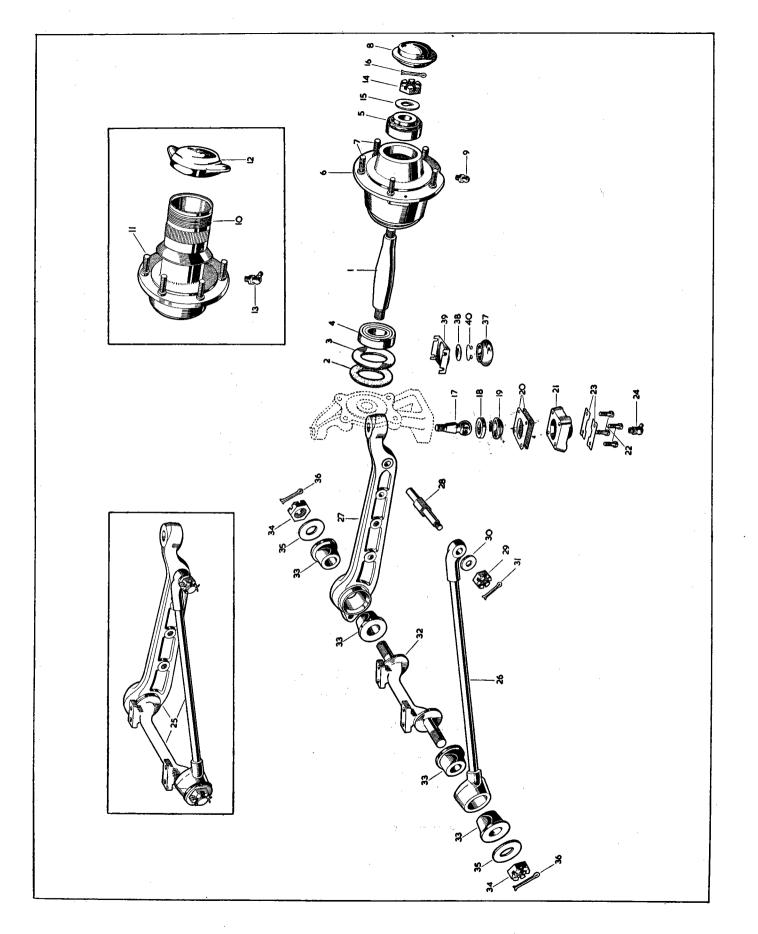
2

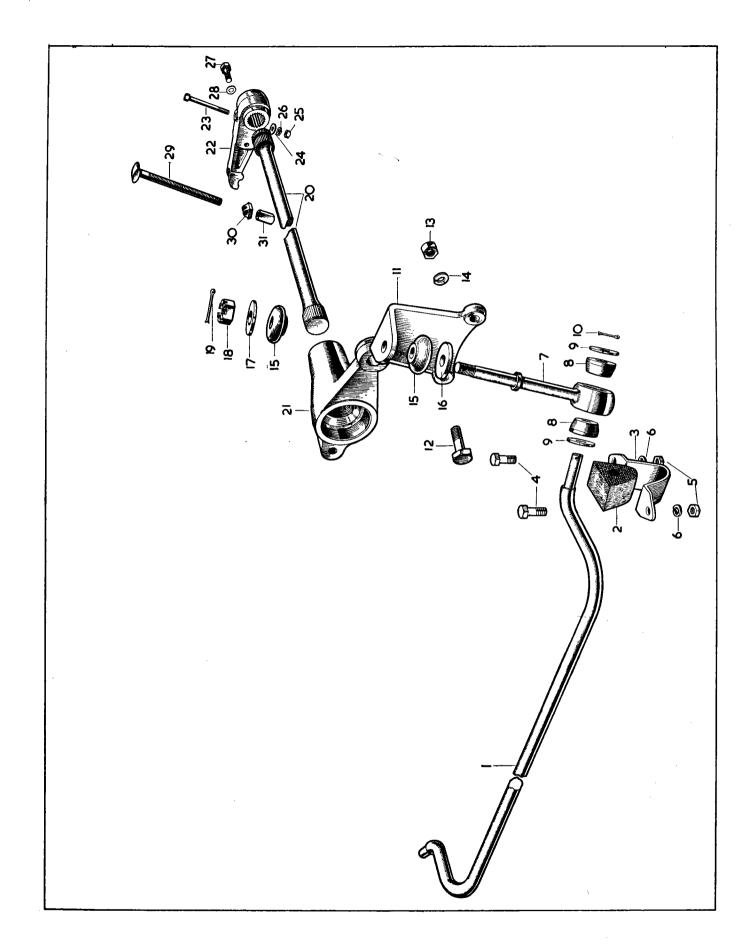
### C.3096 SPECIAL BOLT FOR ADJUSTMENT OF X.29 TORSION BARS

.

C.3098	Trunnion on Adjusting Bolts	X.30	2
C.3097	Nut, Special, on Adjusting Bolts	X.31	2







# **ROAD WHEELS**

Part No.	Description	Plate No.	No. per Unit	Remarks
C.6749	DISC ROAD WHEEL (51K RIM-LP.664)		5	
C.3041	Nut, securing Disc Wheels to Hubs		20	
C.3243	NAVE PLATE FOR DISC ROAD WHEELS		4	
C.3367	BADGE (" JAGUAR ") FOR NAVE PLATE		4	
AN.104/K. C.736	Nut (Brass) securing Badges to Nave Plates Washer, Shakeproof, under Nuts		8 8	
C.6838	WIRE SPOKE ROAD WHEEL (X.445A)		5	SUPPLIED TO SPECIAL ORDER ONLY.
C,3760	TYRE (DUNLOP ROAD SPEED 6.00"×!6")		5	
C.5636	INNER TUBE (DUNLOP BUTYL 6.00" × 16")		5	

# **ROAD WHEELS**

Part No.	Description	Plate No.	No. per Unit	Remarks
C.6649	TYRE (DUNLOP RACING 6.00" $ imes$ 16")		5	
C.6650	INNER TUBE (DUNLOP RACING 6.00" × 16")		5	SUPPLIED TO SPECIAL ORDER
C.10156	TYRE (DUNLOP WHITE WALL)		5	SUPPLIED TO SPECIAL ORDER ONLY.
C.3985 C.3986 C.3987 C.3988	BALANCE WEIGHT'S FOR ROAD WHEELS Balance Weight (½ oz.) Balance Weight (1 oz.) Balance Weight (1 2 oz.) Balance Weight (1 2 oz.)		As req'd As req'd As req'd As req'd	
C.3988 C.3989 C.3990	Balance Weight (2 oz.) Balance Weight (2½ oz.) Balance Weight (3 oz.)		As req'd As req'd As req'd	

### C.8385 **RIM-BELLISHER**

ż

#### 4 SUPPLIED TO SPECIAL ORDER ONLY.

. .