Part No.	Description	Plate No.	No. per Unit	Remarks
C.5453	DYNAMO (22462/E-C45.PVS/5)	76- 1	1	Fitted from Chassis No. 820001 to 820042 830001 to 832087 827001 to 827272 837001 to 838258 824001 to 834599 834001 to 836221
2784 2779 5921 2754 5919 2757 2749 6508 2791 2789 6510 6511 7911	Brush (238240) Spring for Brush Tension (238062) Bracket for Commutator End (239265) Bearing for C.E. Bracket (189237) Bracket for Driving End (239012) Bearing for D.E. Bracket (189308) Nut, Commutator Shaft (180620) Washer, under Nut (185187) Armature (239190) Field Coil (238820) Terminal (227625) Insulating Tube for Terminal (857692) Bolt, through fixing (272752)		1 set 1 set 1 1 1 1 1 1 1 1 1 1 1 2	
FW.105/T	Washer, Plain, at Dynamo Mounting		1	
C.15255	DYNAMO (22496/B—C45.PVS/6)	76- 1	1	Fitted to Chassis No. 820043 and subs. 832088 and subs. 827273 and subs. 838259 and subs. 824900 and subs.
6502 7906 7907 8230 2754 5919 2757 2749 6508 8233 2789 6510 6511 7911	Cover Band (227015) Brush (54010090) Spring for Brush Tension (54210091) Bracket for Commutator End (54210072) Bearing for C.E. Bracket (189237) Bracket for Drive End (239012) Bearing for D.E. Bracket (189308) Nut, Commutator Shaft (180620) Washer, under Nut (185187) Armature (239511) Field Coil (238820) Terminal (227625) Insulation Tube for Terminal (857692) Bolt, through fixing (272752)		1 1 set 1 set 1 1 1 1 1 1 set 1 2	<b>836222</b> and subs.
FW.105/T	Washer, Plain, at Dynamo Mounting		1	
C.7427	DYNAMO PULLEY	76- 2	1	Fitted from Engine No. V.1001 to V.1598
C.13594	DYNAMO PULLEY	76- 2	1	Fitted from Engine No. V.1599 to V.5731
C.14590	DYNAMO PULLEY	76- 2	1	Fitted to Engine No. V.5732 and subs.

Part No.	Description	Plate No.	No. per Unit	Remarks	
C.7428	FAN FOR DYNAMO PULLEY	76- 3	1		·
UCS.131/8R C.5454	Screw, Set, securing Dynamo Belt Tension Nut, on Setscrew		1 1		
C.2746/1	STARTER MOTOR (26062/A—M.45G)	76- 4	1		
7007 6503 6504 6545 2804 6653 2801 5923 2812 2812 2812 2812 2822 2825 2824 2824 2817 2819 7178 6550	Cover Band (270294) Screw, securing Cover Band (127580) Nut, on Screw (169160) Cap, protecting end of Shaft (255854) Brush (255659) Bracket, Commutator End (271305) Bushing C.E. Bracket (255491) Bracket, for Driving End (271458) Bushing D.E. Bracket (270038) Spring for Brush Tension (270004) Main Spring (291043) Pinion and Sleeve (291101) Spring, retaining Pinion (291541) Drive, complete, for Starter Motor (291380) Armature (270532) Field Coil (271306) Terminal for Field Coil (255835) Bolt, through fixing (255459)		1 1 1 1 1 1 1 1 1 1 1 1 1 1 1 1 1 1 2		
NB.137/13D NB.137/12D NN.137/L FG.106/X	Bolt, lower, securing Starter Motor Bolt, upper, securing Starter Motor Nut, on Bolts Washer, Spring, under Nuts		1 1 2 2		
C.2692	SOLENOID FOR STARTER MOTOR (76411/EST950)	76- 5	1		
UFS.119/4R C.723/A UFN.119/L C.4650	Screw, Set, securing Solenoid to Dash Washer, Shakeproof, on Setscrews Nut, on Setscrews Rubber Boot, on Terminals	76– 6	2 2 2 2		

UF3.117/4K	Screw, set, securing sciencid to Dash	
C.723/A	Washer, Shakeproof, on Setscrews	
UFN.119/L	Nut, on Setscrews	
C.4650 <sup>'</sup>	Rubber Boot, on Terminals	76- 6

C.8749	IGNITION COIL (45067/D—HA12) 7	'6 7	1
C.5451	Nut, in centre of Coil, for attachment of Ignition Cable (408120)		1
C.5452	Washer (Copper) for connection to end of Ignition Cable (185015)		1
6472 C.723/A	Terminal Nut (166043) Washer, Shakeproof, under Nuts		2 2

Part No.	Description	Plate No.	No. per Unit	Remarks
C.13327	BRACKET ASSEMBLY MOUNTING IGNITION COIL		1	
UFN.125/L FW.104/T C.724	Nut, securing Coil Washer, Plain, under Nuts Washer, Shakeproof, under Nuts		2 2 2	
C.12732	DISTRIBUTOR (40576/B-DMBZ.6A)	76- 8	1	FOR 3.4 LITRE ENGINES WITH
C.11906 C.5452	Nut, for connection of High Tension Cables (410600) Washer (Copper) for end of High Tension Cables		7 7	8:1 COMPRESSION RATIO.
6476	(185015) Clamping Plate (423605)		1	
6477 6478	Screw (415087)	76–11	1	
6479	Cap (418857) Brush and Spring, inside Cap (418856)	76-12	1	
6060	Rotor (418726)	76–13	1	
C.11990 C.11991	Contact Set (420197) Condenser (423871)	76–14 76–15	1	
6480	Base Plate (419980)		1	
6481 6482	Bearing for Base Plate (420375) Star Spring (496058)		1	
6483	Circlip fixing Base (496059)		i	
6484 6485	Terminal Pin, Low Tension (407019)		1	
6486	Insulating Bush, Low Tension Terminal (408927) Insulating Piece, Low Tension Terminal (405319)		1	
6487	Insulating Bush (419950)		1	
6488 6489	Lead, Low Tension (419021) Lead, Earth (419023)	76–16 76–17	1	
6491	Cam (496079)		1	
7179 6 <b>493</b>	<b>Springs</b> , Auto Advance (424950) <b>Weight</b> , Auto Advance (410033/S)		1 set 2	
6804	Shaft and Action Plate (419741)		ĩ	
6495 6496	Knurled Nut, adjusting Vacuum Control (419087) Spring Ratchet (421825)		1	
6497	Return Spring (419086)		i	
823 <del>4</del> 2755	Vacuum Unit (421027) Bearing (189272)		1	
6499	Bush (419673)		1	
7177	Clip, securing Cap (421824)		2	
6501 2943	Oil Seal (418723) Driving Dog (410601)		1 1	
C.12733	DISTRIBUTOR (40578/D-DMBZ.6A)	76- 8	1	FOR 3.4 LITRE ENGINES WITH
7213 6805	<b>Springs,</b> Auto Advance (425183) Vacuum Unit (424374)		1 set 1	7:1 COMPRESSION RATIO.
	Other items as for Distributor C.12732			
C.14269	DISTRIBUTOR (40617A/D-DMBZ.6A)	76- 8	1	FOR 3.4 LITRE ENGINES WITH 9:1 COMPRESSION RATIO.
8235	Springs, Auto Advance (54410416)		1 set	, i connection arto.
8395	<b>Vacuum Unit</b> (54412348)		1	
	Other items as for Distributor C.12732			

Part No.	Description	Plate No.	No. per Unit	Remarks
C.14533	DISTRIBUTOR (40640A/B-DMBZ.6A)	76- 8	1	FOR 3.8 LITRE ENGINES WITH 8:1 COMPRESSION RATIO.
7213 7983	<b>Springs,</b> Auto Advance (425183) <b>Vacuum Unit</b> (54410709)		1 set 1	TT COMPRESSION RATIO.
	Other items as for Distributor C.12732			
C.14534	DISTRIBUTOR (40665A/B—DMBZ.6A)	76 8	1	FOR 3.8 LITRE ENGINES WITH 9:1 COMPRESSION RATIO.
8239 8240	Springs, Auto Advance (54411290) Vacuum Unit (421189)		1 set 1	FI COMPRESSION RATIO.
	Other items as for Distributor C.12732			
C.12336	SUCTION PIPE FOR DISTRIBUTOR VACUUM UNIT		1	Fitted from Chassis No. 820001 to 820016 830001 to 831898
5040	Olive, for Connection of Suction Pipe to Front Car- buretter		1	827001 to 827271 837001 to 837940
5001	Union Nut, securing Suction Pipe to Front Carburetter		1	824001 to 824741 834001 to 835934
C.14210	SUCTION PIPE FOR DISTRIBUTOR VACUUM UNIT		1	Fitted to Chassis No. 820017 and subs. 831899 and subs.
C.14212	<b>Neoprene Pipe</b> for connection of Suction Pipe to Front Carburetter		1	827272 and subs. 837941 and subs. 824742 and subs. 835935 and subs.
C.9688/1	PETROL PUMP (4644/1-AUA.52)	76–18	1	
1833 1272 58 <del>4</del> 6	Gasket under Lids (AUA.4646) Spring, on Diaphragm, for Armature (AUA.1785) Eiter (AUA 4647)		4 2 2	
6046	Filter (AUA.4647) Rocker and Blade Assembly (Double Contact) (AUA.6021)	76–19	2	
7664 7665 7666	Condenser (AUA.5060) Clip, holding Condenser (AUA.5059) End Cover (AUA.5078)	76–20 76–21 76–22	2 2 2	
C.800 C.2539/1 FW.205/T BD.541/5 C.974	<b>Stud,</b> for mounting of Petrol Pump <b>Nut,</b> on Studs <b>Washer,</b> Plain, under Nuts <b>Special Washer</b> under Nuts <b>Grommet</b> for Petrol Pump Mounting		2 2 4 4 2	
C.2895 UFS.125/4R UFN.125/L C.724 FW.104/T	Earth Cable, for Petrol Pump (859449) Screw, Set, securing Earth Cable Nut, on Setscrew Washer, Shakeproof, under Nut Washer, Plain, under Shakeproof Washer		1 1 1 1	

Part No.	Description	Plate No.	No. per Unit	Remarks
C. <b>882</b> 1	CONTROL BOX (37189/J	76–23	1	) Fitted from Chassis No.
7181	Cover (335610)		1	820001 to 820042 830001 to 832087
7182 7183	Screw, securing Cover (335544) Resistance (335987)		2 1	827001 to 827272 837001 to 838258
7184 7918	Terminal Screw (126490) Rubber Gasket (335563)		3 1	824001 to 824899
,,,,,,,,,,,,,,,,,,,,,,,,,,,,,,,,,,,,,,,	Rubber Gasket (355563)		I	) 834001 to 836221
C.15257	CONTROL BOX (37297/F-RB.310)	76–23	1	Fitted to Chassis No.
7912	Cover (54380178)		1	820043 and subs. 832088 and subs.
7913 7914	Screw, securing Cover (198886) Resistance (54380099)		2 1	<ul> <li>827273 and subs.</li> <li>838259 and subs.</li> </ul>
7915 7916	Terminal Screw (54127518) Rubber Gasket (226479)		3 1	824900 and subs. 836222 and subs.
UFS.125/5R	Screw, Set, securing Control Box to Dash		3	
C.724	Washer, Shakeproof, on Setscrews		3	
C.12862	BRACKET ASSEMBLY, MOUNTING FUSE BOXES	7624	1	
UFS.119/4R UFN.119/L	Screw, Set, securing Bracket to Dash Nut, on Setscrews		4 4	
C.723/A	Washer, Shakeproof, under Nuts		4	
C.2531	FUSE BOX (37263/B—SF4)	76–25	1	
C.5638 C.13932	<b>Fuse,</b> 35 amp. (188218) <b>Fuse,</b> 50 amp. (188219)		1	
471	Terminal Screw (121610)		1 5	
C.16510	FUSE BOX (54038000—SF6)	76–26	1	
C.5638	<b>Fuse,</b> 35 amp. (188218)		2	
.13932 471	Fuse, 50 amp. (188219) Terminal Screw (121610)		2 5	
JFS.319/6H 2.1094	Screw, Set, securing Fuse Box to Mounting Bracket Distance Piece, on Setscrews		4 2	
3D.5818	Distance Piece, on Setscrews		2	

C.12864 C	COVER (	OVER	FUSE BOX	76–27	1
-----------	---------	------	----------	-------	---

Part No.	Description	Plate No. per No. Unit Remarks	
C.12837	TERMINAL BLOCK (37101)	<b>76–27A</b> 1	
UFS.319/6H	Screw, Set, securing Terminal Block	2	
C.5550 C.5549 C.13998	Stud, in Fuse Box, for fixing of Cover Knob, securing Cover Fuse Label	76–28 1 76–29 1 1	

1

1

2

8 2

10 10

#### BRACKET ASSEMBLY, L.H., FOR BD.13106 MOUNTING OF INSTRUMENT PANEL

#### BRACKET ASSEMBLY, R.H., FOR MOUNTING OF INSTRUMENT BD.13107 PANEL

BD.13100	ATTACHMENT BRACKET, FOR FIXING OF MOUNTING BRACKETS
UFS.125/4R	Screw, Set, securing Mounting Brackets to Attachment Brackets and Attachment Brackets to Dash
UFS.125/5R	Screw, Set, securing Instrument Panel to Mounting Brackets
C.724	Washer, Shakeproof, on Setscrews
FW.104/T	Washer, Shakeproof, on Setscrews Washer, Plain, under Shakeproof Washer

C.12824	INSTRUMENT PANEL ASSEMBLY (30228/E)	1	Fitted from Chassis No. 830001 to 830438 827001 to 827071 837001 to 827433 824001 to 824419 834001 to 835565
C.5461 C.5506 C.9647 C.5459 C.9650 C.12603	Starter Switch (31253/B—SS.9) Screen Wiper Switch (31427/A—PRS.7) Panel Light Switch (31528/A—PS.9) Ignition Switch (31287/B—S.45) Heater Motor Switch (31529/A—PS.9) Ammeter (36237/A—BM.4)	1 1 1 1 1	

Part No.	Description	Plate No.	No. per Unit	Remarks
C.14181	INSTRUMENT PANEL ASSEMBLY (30239/A)	76–30	1	Fitted to Chassis No. 820001 and subs. 830439 and subs. 827072 and subs. 837434 and subs. 824420 and subs. 835566 and subs.
C.5461 C.5506 C.9647 C.5459 C.4543	Starter Switch (31523/B—SS.9) Screen Wiper Switch (31427/A—PRS.7) Panel Light Switch (31528/A—PS.9) Ignition Switch (31287/B—S.45) Heater Motor Switch (Rheostat) (78262/B—	76–31 76–32 76–33 76–34 76–35	1 1 1 1	
C.12603	CHR.1) Ammeter (36237/ABM.4)	76–36	1	
BD.10610 C.15667	<b>Barrel,</b> for Ignition Switch (WB.1/6545) <b>Adaptor Plate</b> fixing Ignition Switch (54331292)		1 1	
C.9117	ROAD LIGHTS SWITCH (31524/APRS.7)	76-37	1	NOT REQUIRED FOR CARS
C.9118 C.5481	<b>Escutcheon</b> for Road Lights Switch (305604) <b>Lever,</b> operating Switch (317603)	76–38 76–39	1 1	S EXPORTED TO U.S.A.
C.5577	ROAD LIGHTS SWITCH (31426/A—PRS.7)		1	
C.8165 C.5481	<b>Escutcheon</b> for Road Lights Switch (305608) <b>Lever,</b> operating Switch (317603)		1 1	> REQUIRED FOR CARS EXPORTED
C.9649	INTERIOR LIGHT SWITCH (31527/A—PS.9)	76–40	1	REQUIRED ONLY FOR FIXED HEAD AND DROP HEAD COUPES.
	CHROME EYELETS FOR SWITCHES ON INSTRUMENT PANEL			
C.2763 C.4630	<b>Eyelet, for Roa</b> d Lights Switch (30 <b>48</b> 03) <b>Eyelet, for</b> Starter, Panel, Interior and Heater Switches	7641 7642	1 4	
C.5465 C.4631	(305544) <b>Eyelet,</b> for Ignition Switch (312169) <b>Eyelet,</b> for Cigar Lighter (305415)	76–43 76–44	1 1	
	KNOBS FOR SWITCHES ON INSTRUMENT PANEL			
C.9646 C.5485 C.4622	<b>Knob,</b> for Screen Wiper Switch (312163) <b>Knob,</b> for Heater Rheostat Switch (768472) <b>Knob,</b> for Starter Switch (317365)	76–45 76–46 76-47	1 1 1	

Part No.	Description	Plate No.	No. per Unit	Remarks
987	BULB, FOR ILLUMINATION OF INSTRUMENTS (2.2 watt) (987)		4	
C.12605	THERMOMETER AND OIL PRESSURE GAUGE (GD 1600/02)	76 <b>-4</b> 8	1	
C.9621 C.2296/1	Union, for Thermometer Bulb Washer, Copper, on Union		1 1	·
C.12817	PETROL GAUGE (FG.2636/01)	76 <b>-4</b> 9	1	
987	<b>Bulb</b> (2.2 watt) for low fuel contents Warning Light		1	
C.12728	MARK I SPEEDOMETER (Z46776) (CALIBRATED IN MILES)		1	SUITABLE FOR FIXED HEAD COUPE AND DROP HEAD COUPE MODELS FITTED WITH 3.54 : 1 REAR AXLE RATIO.
C.12729	MARK I SPEEDOMETER (Z46777) (CALIBRATED IN KILOS)		1	SUITABLE FOR FIXED HEA Coupe and drop hea Coupe models fitted wit 3.54 : 1 rear axle ratio.
C.12808	MARK I SPEEDOMETER (Z46770) (CALIBRATED IN MILES)		1	SUITABLE FOR FIXED HEA COUPE AND DROP HEA COUPE MODELS FITTED WIT 3.31 : 1 REAR AXLE RATIO.
C.12809	MARK I SPEEDOMETER (Z46771) (CALIBRATED IN KILOS)		1	SUITABLE FOR FIXED HEA Coupe and drop hea Coupe models fitted wit
987	<b>Bulb</b> (2.2 watt) for Ignition and Headlamp Beam Warning Lights		2	3.31 : 1 REAR AXLE RATIO.
	NOTE.—To ensure that the correct Speedometer is supplied by Jaguar Spares Department, IT IS IMPORTANT WHEN ORDERING to quote the number printed on the dial of the displaced instrument			
	On some specially calibrated instruments, the number is printed on the back of the speedo- meter Casing			

Part No.	Description	Plate No.	No. per Unit	Remarks
C.13023	MARK I REMOTE CONTROL OPER- ATING TRIP MILEAGE RECORDER ON SPEEDOMETER (41-741-122-00)		1	
C.14040	MARK II SPEEDOMETER (SN6364/06) (CALIBRATED IN MILES)	76–50	1	SUITABLE FOR ALL CARS FITTED WITH 3.54 : 1 REAR AXLE RATIO.
C.14041	MARK II SPEEDOMETER (SN6364/07) (CALIBRATED IN KILOS)		1	SUITABLE FOR ALL CARS FITTED WITH 3.54 : 1 REAR AXLE RATIO.
C.14042	MARK II SPEEDOMETER (SN6364/00) (CALIBRATED IN MILES)	76–50	1	SUITABLE FOR ALL CARS FITTED WITH 3.31 : 1 REAR AXLE RATIO.
C.14043	MARK II SPEEDOMETER (SN6364/01) (CALIBRATED IN KILOS)		1	SUITABLE FOR ALL CARS FITTED WITH 3.31 : 1 REAR AXLE RATIO.
987	<ul> <li>Bulb (2.2 watt) for Ignition and Headlamp Beam Warning Lights</li> <li>NOTE.—To ensure that the correct Speedometer is supplied by Jaguar Spares Department, IT IS IMPORTANT WHEN ORDERING to quote the number printed on the dial of the displaced instrument</li> </ul>		2	
	On some specially calibrated instruments, the number is printed on the back of the speedo- meter Casing			
C.13025	MARK II REMOTE CONTROL OPER- ATING TRIP MILEAGE RECORDER ON SPEEDOMETER (41-741-152-00)		1	
C.8303	FLEXIBLE SPEEDOMETER CABLE COMPLETE (DF.1112/00/60)	76–51	1	
6268 6269	Inner Cable (DI.1110/01/60) Outer Cable (DO.1112/00/60)		1 1	

Part No.	Description	Plate No.	No. per Unit	Remarks
C.12606	CABLE OPERATED REV. COUNTER AND CLOCK (RN.7460/00)		1	Fitted from Chassis No. 827001 to 827068 837001 to 837414
987	<b>Bulb (2.2</b> watt) for Direction Indicator Warning Lights		2	837001 to 837414 824001 to 824413 834001 to 835547
C.14052	CABLE OPERATED REV. COUNTER AND CLOCK (RN.7461/00)	76–52	1	Fitted from Chassis No. 820001 to 820042 820004 to 820042
987	<b>Bulb</b> (2.2 watt) for Direction Indicator Warning Lights		2	830001 to 832087 827069 to 827372 837415 to 838271 824414 to 824904 835548 to 836232
C.12860	REV. COUNTER CABLE (DF.1110/06/16)	7653	1	J
7353 7354	Inner Cable (DI/1110/00/16) Outer Cable (DO/1110/06/16)		1 1	Fitted from Chassis No. 820001 to 820042 830001 to 832087 827001 to 827372 837001 to 838271 824001 to 824904 834001 to 836232
C.9914	ANGLE DRIVE GEARBOX (BG.1301/00)		1	}
C.14994	ELECTRIC REV. COUNTER AND CLOCK (RV.7402/00)		1	Fitted to Chassis No. 820043 and subs.
987	<b>Bulb</b> (2.2 watt) for Direction Indicator Warning Lights		1	832088 and subs. 827373 and subs. 838272 and subs. 824905 and subs. 836233 and subs.
C.13629	REMOTE CONTROL FOR CLOCK (41-241-122-00)		1	
C.2012/1 C.723/A	Screw, Set, mounting Instruments Washer, Shakeproof, on Setscrews		10 10	
C.14996	GENERATOR FOR ELECTRIC REV. Counter (TV.1100/00)		1	Fitted to Chassis No. 820043 and subs. 832088 and subs. 827373 and subs. 838272 and subs. 824905 and subs. 836233 and subs.

· ·

Part No.	Description	Plate No.	No. per Unit	Remarks
C.11677	THERMOSTATIC CIGAR LIGHTER COMPLETE (EL.2404/02)	76–5 <del>4</del>	1	
C.11677/1 C.5631/2	Body only Element		1 1	
C.8407	PETROL TANK ELEMENT UNIT (Y.86030)	77- 1	1	
C.937	Gasket for Element Unit	77- 2	1	
C.9653	SWITCH BEHIND DOOR HINGES OPERATING INTERIOR LIGHTS (S35122)	77- 3	2	
UFN.131/L C.725 C.14273	Nut, securing Switches Washer, Shakeproof, under Nuts Distance Piece, on Switch		2 2 2	FOR FIXED HEAD AND DROP HEAD COUPES ONLY.
C.5525	HEADLAMP COMPLETE (51762/A—J.700)		2	FOR R.H. DRIVE CARS ONLY.
5299 5294 5293 5301 5303 5302 5302 5298 4570 6660 6660 8371 3436	Outer Rim (554903) Screw, securing Outer Rim (552796) Rubber Excluder Seal (554459) Plate, retaining Light Unit (554906) Screw, securing Unit Rim (186137) Light Unit (555709) Seating Rim (554907) Bulb Holder (554855) Bulb, 60/36 watt (404) Backshell for Light Unit (554909) Spring Clip, retaining Bulb (534488) Trimmer Screw, for focusing of Light Unit (552708) Spring, on Trimmer Screws (552813)	77-12	2 2 2 2 2 2 2 2 2 2 2 2 2 2 2 6 6 6	
3461 C.5526	Rubber Gasket, between Headlamp and Front Wings (553955) HEADLAMP COMPLETE	77–13	2	FOR L.H. DRIVE CARS ONLY.
5304	(51763/A—J.700) Light Unit (555710)		2	
C.8904	Bulb, 60/36 watt (406) All other items as for Headlamp C.5525		2	

All other items as for Headlamp C.5525

Part No.	Description	Plate No.	No. per Unit	Remarks
C.5530	HEADLAMP COMPLETE (51507/A—PF.700)		2	FOR CONTINENTAL CARS ONLY.
5305 C.5510 6057 C.12194	Light Unit (554917) Bulb, 45/40 watt (370) Bulb Holder (554602) Terminal Sleeve for Bulb Holder (188818)		2 2 2 2	
	All other items as for Headlamp C.5525			
C.5626	HEADLAMP COMPLETE (51564/B—PF.700)		2	FOR CARS EXPORTED TO NOR- WAY, SWEDEN AND GERMANY.
3469 C.5514 6057 C.12194	Light Unit (554665) Bulb (350) Bulb Holder (554602) Terminal Sleeve for Bulb Holder (188818)		2 2 2 2 2	
	All other items as for Headlamp C.5525			
C.5625	HEADLAMP COMPLETE (51565/AF.700)		2	FOR CARS EXPORTED TO SWIT- ZERLAND AND HOLLAND.
3469 6057 C.5510	Light Unit (554665) Bulb Holder (554602) Bulb (370)		2 2 2	
	All other items as for Headlamp C.5525			
C.5627	HEADLAMP COMPLETE (51563/A—F.700/EF)		2	FOR CARS EXPORTED TO FRANCE.
5306 6527 3470 371	Light Unit (555288) Backshell (552943) Bulb Holder (562303) Bulb, 45/36 watt (Yellow) (372)		2 2 2 2	
	All other items as for Headlamp C.5525		_	
C.5623			2	REQUIRED FOR CARS EXPORTED
3454	( <b>51562/AF.700</b> ) Bulb Adaptor (553724)		2	from Chassis No. 830001 to 832137 837001 to 838903 834001 to 836854
	All other items as for Headlamp C.5525 EXCEPT THAT LIGHT UNIT AND BULB ARE NOT SUPPLIED FOR U.S.A.			-

Part No.	Description	Plate No.	No. per Unit	Remarks
C.16961	HEADLAMP ASSEMBLY (58669/A—F.700)		2	REQUIRED FOR CARS EXPORTED TO U.S.A. at Chassis No. 832138 and subs. 838904 and subs. 836855 and subs.
5299 5294 8077 8078 8173 7764 8402	Outer Rim (554903) Screw, securing Outer Rim (552796) Plate, retaining Light Unit (554179) Rim, seating Light Unit (554175) Spring, fixing Rim (554180) Adaptor (553738) Rubber Gasket, between Headlamp and Front Wings (54520607)		2 2 2 2 2 2 2 2 2 2 2	
	NOTELIGHT UNIT AND BULB ARE NOT SUPPLIED FOR U.S.A.			
BD.8537/1 BD.8536/1	<b>Screw,</b> Self-Tapping, for fixing of Headlamps <b>Spire Nut,</b> on Self-Tapping Screws		16 16	
C.2639	HEADLAMP DIPPER SWITCH (31289/A-FS.22/1)	77–14	1	
C.2659	Rubber Cap (360026)	77–15	1	
AS.102/13D C.723/A UFN.119/L C.5429 C.4578 C.4580 UFS.419/3H C.723/A UFN.119/L	Screw, Set, for mounting of Dipper Switch Washer, Shakeproof, on Setscrews Nut, on Setscrews Distance Piece, on Setscrews Gasket, under Dipper Switch Blanking Plate, under Dipper Switch Screw, Set, for mounting of Dipper Switch Washer, Shakeproof, on Setscrews Nut, on Setscrews		2 2 2 1 1 2 2 2 2 2	R.H. DRIVE CARS ONLY.         L.H. DRIVE CARS ONLY.
C. <del>4</del> 517	SIDELAMP COMPLETE (52175/D513)	77–16	2	NOT REQUIRED FOR CARS EX-
C.4653 639 8064	Bulb Holder (552103) Bulb, 6 watt (207) Terminal Sleeve (555910)		2 2 2	PORTED TO SWITZERLAND.
C.4549/2 C.4691 C.4098/2	<b>Screw,</b> Set, securing Sidelamps <b>Indicator Lens</b> for Sidelamps (573449/A) <b>Spring Clip,</b> securing Indicator Lens (571888)	7717 7718	2 2 2	
C.16342	SIDELAMP COMPLETE (52499/A-L.563)		2	FOR CARS EXPORTED TO SWITZERLAND.
7667 639 C.12194 C.9926	Rim and Lens Assembly (575298) Bulb, 6 watt (207) Terminal Sleeve (188818) Gasket, seating Body (575283)		2 2 2 2	
UCS.413/4H UCN.113/L C.721	<b>Screw,</b> Set, securing Sidelamps <b>Nut</b> , on Setscrews <b>Washer,</b> Shakeproof, under Nuts		6 6 6	

Part No.	Description	Plate No.	No. per Unit	Remarks
C.5519	R.H. STOP/TAIL/FLASHER LAMP (53351/H—L549)		1	Fitted from Chassis No. 820001 to 820055 830001 to 832105 827001 to 827463 837001 to 838457 824001 to 825038 834001 to 836489
5316 6535 5315 8064 5321 6671 C.9125	Lens (574635) Screw, fixing Lens (572289) Rubber Seating for Lens (574634) Terminal Sleeve (555910) Rim and Bulb Holder (575655) Rubber Seat for Lamp (574890) Bulb (21/6 watt) (380)	77–19 77–20 77–21 77–22 77–23	1 2 2 1 1 2	
C.5518	L.H. STOP/TAIL/FLASHER LAMP (53350/H—L549)		1	Fitted from Chassis No. 820001 to 820055 830001 to 832105 827001 to 827463 837001 to 838457 824001 to 825038
5320	Rim and Bulb Holder (574654) All other items as for Tail Lamp C.5519		1	834001 to 836489
BD.15437	R.H. STOP/TAIL/FLASHER LAMP (RED/AMBER) (53739/AL627)		1	NOT REQUIRED FOR CARS EXPORTED TO U.S.A. but fitted to Chassis No. 820056 and subs. 832106 and subs. 827464 and subs. 838458 and subs. 825039 and subs. 825039 and subs.
8080 8081 8082 8083 6538 C.9126 5311 C.9125 8084 8311	Lens for Flasher Lamp (54570227) Lens for Stop/Tail Lamp (54570229) Screw, fixing lenses (54110101) Gasket, seating lenses (54570233) Bulbholder for Flasher Lamp (573832) Bulb for Flasher Lamp (382) Bulbholder for Stop/Tail Lamp (573828) Bulb for Stop/Tail Lamp (380) Reflex Reflector (574914) Plinth (54570414)		1 1 1 1 1 1 1	836490 and subs.
8345	Gasket, seating R.H. Stop/Tail Lamp (54570316)		1	
BD.15436	L.H. STOP/TAIL/FLASHER LAMP (RED/AMBER) (53738/A-L627)		1	NOT REQUIRED FOR CARS EXPORTED TO U.S.A. but fitted to Chassis No.
8312 8344	Plinth (54570417) Gasket, seating L.H. Stop/Tail Lamp (54570315)		1 1	820056 and subs. 832106 and subs. 827464 and subs. 838458 and subs. 825039 and subs. 836490 and subs.
	All other items as for Tail Lamp BD.15437			-

Part No.	Description	Plate No.	No. per Unit	Remarks
BD.15 <del>4</del> 37/1	R.H. STOP/TAIL/FLASHER LAMP (RED/RED) (53756/A-L627)		1	REQUIRED FOR CARS EXPORTED TO U.S.A. at Chassis No. 832106 and subs. 838458 and subs. 836490 and subs.
8089	Lens for Flasher Lamp (54570228)		1	
	All other items as for Tail Lamp BD.15437			
BD.15436/1	L.H. STOP/TAIL/FLASHER LAMP (RED/RED) (53755/A—L627)		1	REQUIRED FOR CARS EXPORTED TO U.S.A. at Chassis No. 832106 and subs. 838458 and subs. 836490 and subs.
8089 8312	Lens for Flasher Lamp (54570228) Plinth (54570417)		1	
8344	Gasket, seating L.H. Stop/Tail Lamp (54570315)		1	
	All other items as for Tail Lamp BD.15437			
UFN.125/L FW.104/T C.724	Nut, securing Stop/Tail Lamp Washer, Plain, under Nuts Washer, Shakeproof, under Nuts		4 4 4	} 6 off with L627 Lamps.
C.5218	SWITCH OPERATING STOP LIGHTS (31082/F)	7724	1	
C.8907	FRONT FLASHER LAMP (52271/AL563)		2	NOT FOR U.S.A. OR SWITZERLAND.
5322 5218 6524 5324 5285 5323 6621 C.12194 C.9126 C.9926	Rim, complete with Lens (575289) Screw, fixing Rim (113511) Washer, retaining Screw (161385) Lens (Amber) (575292) Wire, retaining Lens (522869) Gasket, seating Lens (575290) Seating Plate, complete with Bulbholder (575294) Terminal Sleeve (188818) Bulb, 21 watt (382)	77–25 77–26 77–27 77–28 77–29	2 2 2 2 2 2 2 10 2 2 2 2 2 2	
C.12223	FRONT FLASHER LAMP (52343/A-L563)		2	FOR U.S.A. ONLY.
7667 7253	<b>Rim,</b> complete with Lens (575298) Lens (Clear) (575285)		2	
	Ail other items as for Flasher Lamp C.8907		-	
UCS.413/4H UCN.113/L C.721	Screw, Set, securing Front Flasher Lamps Nut, on Setscrews Washer, Shakeproof, under Nuts		6 6 6	

C.16341       FRONT FLASHER LAMP (\$2500/A—L513)         C.9126       Bulb (21 watt) (382) All other items as for Sidelamp C.4517         C.4549/2       Screw, Set, securing Flasher Lamp Indicator Lens for Flasher Lamps (571489)         C.4598/2       Spring Clip, securing Indicator Lens (571888)         C.5230       FLASHER UNIT (35010/A—FL5)       77-30         UFN.125/L       Nut, securing Flasher Unit Washer, Shakeproof, under Nut       77-30         C.12894       BRACKET ASSEMBLY, MOUNTING FLASHER UNIT       77-31         C.4518       DOUBLE RELAY FOR FLASHER CIRCUIT (33117/D—DB10)       77-31         UFS.119/4R UFN.119/L PW.104/T C.723/A       Screw, Set, securing Relay Washer, Flain, on Setscrews Washer, Shakeproof, on Setscrews       77-31	2 FOR SWITZERLAND ONLY 2 2 2 2 2 1 1
C.9126       Bulb (21 watt) (382)         All other items as for Sidelamp C.4517         C.4549/2       Screw, Set, securing Flasher Lamp (573449/A)         C.4691       Indicator Lens for Flasher Lamp (573449/A)         Spring Clip, securing Indicator Lens (571888)         C.5230       FLASHER UNIT (35010/A—FL5)         UFN.125/L       Nut, securing Flasher Unit (774         C.724       Washer, Shakeproof, under Nut         C.12894       BRACKET ASSEMBLY, MOUNTING FLASHER UNIT         C.4518       DOUBLE RELAY FOR FLASHER UNIT         C.4518       DOUBLE RELAY FOR FLASHER UNIT         UFS.119/4R       Screw, Set, securing Relay UFN.119/L         Wut, on Setscrew       Nut, on Setscrews	2 2 2 1 1
C.4549/2       Screw, Set, securing Flasher Lamp (573449/A)         C.4691       Indicator Lens for Flasher Lamps (573449/A)         Spring Clip, securing Indicator Lens (571888)         C.5230       FLASHER UNIT (35010/A—FL5)         VFN.125/L       Nut, securing Flasher Unit         C.724       Washer, Shakeproof, under Nut         C.12894       BRACKET ASSEMBLY, MOUNTING FLASHER UNIT         C.12894       BRACKET ASSEMBLY, MOUNTING FLASHER UNIT         C.4518       DOUBLE RELAY FOR FLASHER CIRCUIT (33117/D—DB10)         UFS.119/4R       Screw, Set, securing Relay UFN.119/L         Washer, Plai, on Setscrews       Nut, on Setscrews	2 2 1 1
C.4691'       Indicator Lens for Flasher Lamps (573449/A)         Spring Clip, securing Indicator Lens (571888)         C.5230       FLASHER UNIT (35010/A—FL5)         C.5230       FLASHER UNIT (35010/A—FL5)         VFN.125/L       Nut, securing Flasher Unit         C.724       Washer, Shakeproof, under Nut         C.12894       BRACKET ASSEMBLY, MOUNTING         FLASHER UNIT       Vasher, Shakeproof, under Nut         C.12894       BRACKET ASSEMBLY, MOUNTING         C.12894       BRACKET ASSEMBLY, MOUNTING         FLASHER UNIT       Vasher, State UNIT         C.4518       DOUBLE RELAY FOR FLASHER       77–31         UFS.119/4R       Screw, Set, securing Relay       77–31         UFS.119/4R       Screw, Set, securing Relay       Nut, on Setscrews	2 2 1 1
UFN.125/L UFN.125/L C.724 Nut, securing Flasher Unit Washer, Shakeproof, under Nut RACKET ASSEMBLY, MOUNTING FLASHER UNIT C.4518 DOUBLE RELAY FOR FLASHER C.4518 DOUBLE RELAY FOR FLASHER C.4518 C	1
UFN.125/L       Nut, securing Flasher Unit         C.724       Washer, Shakeproof, under Nut         C.12894       BRACKET ASSEMBLY, MOUNTING         FLASHER UNIT       FLASHER UNIT         C.4518       DOUBLE RELAY FOR FLASHER 77–31         C.4518       DOUBLE RELAY FOR FLASHER 77–31         UFS.119/4R       Screw, Set, securing Relay         UFN.119/L       Nut, on Setscrew         WUFA.119/L       Nut, on Setscrew	1
C.724 Washer, Shakeproof, under Nut C.12894 BRACKET ASSEMBLY, MOUNTING FLASHER UNIT C.4518 DOUBLE RELAY FOR FLASHER 77-31 CIRCUIT (33117/D-DB10) UFS.119/4R Screw, Set, securing Relay UFN.119/L Nut, on Setscrew FW 104/T Washer, Plain, on Setscrews	
FLASHER UNIT         C.4518       DOUBLE RELAY FOR FLASHER       77–31         CIRCUIT (33117/DDB10)       VIS.119/4R       Screw, Set, securing Relay         UFS.119/4R       Screw, Set, securing Relay       Nut, on Setscrew         FW.104/T       Washer, Plain, on Setscrews       PV	
CIRCUIT (33117/D-DB10) UFS.119/4R Screw, Set, securing Relay UFN.119/L Nut, on Setscrew FW.104/T Washer, Plain, on Setscrews	1
UFN.119/L Nut, on Setscrew FW.104/T Washer. Plain. on Setscrews	1 Fitted from Chassis No. 820001 to 820055 830001 to 832105 827001 to 832463 837001 to 838457 824001 to 825038
	834001 to 836489 2 2 2 2
C.13378 BRACKET MOUNTING FLASHER RELAY	1 Fitted from Chassis No. 820001 to 820055 830001 to 822105 827001 to 827463 837001 to 838457
UFS.125/4R Screw, Set, securing Bracket C.724 Washer, Shakeproof, on Setscrews	85/1001 TO 85845/

Plate No. per Part No. Description No. Unit Remarks NOT REQUIRED FOR CARS EXPORTED TO FRANCE. C.4559 NUMBER PLATE ILLUMINATION 77-32 1 AND REVERSE LAMP (53215/A-512) Interior, for Reverse Bulb Holder (552103) Interior, for Number Plate Bulb Holder (553780) Bulb, 21 watt, for Reverse Light (382) Bulb, 4 watt, for Number Plate and Luggage Com-partment illumination (222) Shroud, for Bulbs (573527) Lens (573513) Bubber Gasket between Lens and Shroud (573519) C.4653 1 3455 C.9126 ŝ 1 3 C.12249 5310 1 3487 3488 77–33 1 77–34 77–35 Rubber Gasket, between Lens and Shroud (573519) 1 3489 Rubber Gasket, between Shroud and Boot Lid 1 (573521) 5309 Bulb Holder (573514) 77-36 1 1 5308 Housing (Chrome Plated) for Lamp (573516) 77-37

C.12173	NUMBER PLATE ILLUMINATION AND REVERSE LAMP (53556/A—512)	1	FOR CARS EXPORTED TO FRANCE.
7052	Lens (Yellow) (575335)	1	
	All other items as for C.4559		
C.1083 C.4531 WS.104/4D FW.104/T C.724	Switch, operating Reverse Light (31077B—SS10/1) Gasket, for Reverse Light Switch (163682) Screw, Set, mounting Number Plate Lamp Washer, Plain, on Setscrews Washer, Shakeproof, on Setscrews	1 1 2 4 4	

C.11904	FOG LAMP (55174/D-SFT.576)	2	NOT REQUIRED FOR CARS
			EXPORTED TO FRANCE.

C.11905	FOG LAMP (55133/F—SFT.576)	2	FOR CARS EXPORTED TO FRANCE.
5296	Light Unit (554813)	2	NOT REQUIRED FOR CARS EXPORTED TO FRANCE.
5305	Buth Halden (554(47)	2	EXTORIED TO TRAINCE.
5295	Bulb Holder (554667)	2	
5288	Clamp, complete with rubber Cushion (535009)	2	
6658	Screw, for Clamp (144921)	2	
323	Bulb, 48 watt (323)	5	NOT REQUIRED FOR CARS
323	Build, 40 wall (325)	2	EXPORTED TO GERMANY.
5287	Seating Base (534386)	2	
5220	Nut, securing Lamp (180377)	2	
		-	
5223	Lock Washer (188349)	2	
C.12194	Terminal Sleeve (188818)	2	
6656	Light Unit (554820)	2	FOR CARS EXPORTED TO
0030	<b>Eight O</b> int (05.020)	-	FRANCE.
C.12349	Bulb (35 watt)	2	FOR CARS EXPORTED TO
			GERMANY.

Part No.	Description	Plate No.	No. per Unit	Remarks	
BD.9243	BRACKET MOUNTING R.H. FOGLAMP		1		
BD.9242	BRACKET MOUNTING L.H. FOGLAMP		1		
BD.10416 BD.14162 BD.14163 C.8297 C.733 UFS.131/10R	Packing Plate Distance Collar, Fog Lamp fixing Nut, fixing Fog Lamp Grommet, under Nut Washer, Shakeproof Screw, Set, securing Fog Lamp Brackets to Front Bumper Brackets		As req'd 2 2 2 2 4		
UFN.131/L C.985 C.725	Nut, on Setscrews Washer, under Nuts Washer, Shakeproof, on Setscrews		4 4 4		

C.5227	HORN (LOW NOTE)	77–38	1
	(70063/D—HF.1748)		

C.5226	HORN (HIGH NOTE) (70071/D—HF.1748)	77–38	1
3501	Contact Set (703722)		2
3502	Bracket (704651)		2
6052	Diaphragm Assembly (Low Note) (703726)		1
6051	Diaphragm Assembly (High Note) (703727)		1
UFS.125/9R	Screw, Set, mounting Horns		4
C.986	Washer, Plain, on Setscrews		8
C.724	Washer, Shakeproof, on Setscrews		4
UFN.125/L	Nut, on Setscrews		4

C.8157	CONTACT ASSEMBLY FOR HORNS (348262)		1
C.8158 C.8159 C.8161 C.8160 C.10650	Contact Holder (348269) Contact (348268) Bolt, securing Contact to Holder (139444) Nut, on Bolt (348270) Rubber Sleeve, insulating Contact from Steering Column to Outer Tube (348272)	7739 77-40 77-41 77-42 77-43	2 1 1 1
C.13024	Insulating Strip (Fibre) protecting contact from above (548486)		1
C 11746	Earth Contact, for operation of Horns (348313)	77_44	1

Part No.	Description	Plate No.	No. per Unit	Remarks
C.5531	STEERING COLUMN CONTROL (32902/H—CC.5)		1	
5934	Horn Push (330682)	77-45	1	
5936	Moulded Ring, around Horn Push (330696)	77-46	1	
2844	Spring, under Horn Push (322166)	77-47	3	
5938	Contacts, for Horn Push (331078)	77-48	1	
5940	Contact Plate and Peg Assembly (331417)	77-49	1	
5933	Plate, fixing Control (330614)	77~50	1	

C.12823	HORN SLIP RING ASSEMBLY (348479)		1
C.10317 C.8761 C.8153 8295 C.8156	Slip Ring (348276) Contact, for Horns (348266) Cable Assembly (861622) Rotor Assembly (54300638) Spring, inside top half of Rotor, for Cable Tension (348267)	77–51 77–52 77–53 77–54 77–55	1 1 1 1
C.1219 <del>4</del>	<b>Dowler Eyelet,</b> for connection of Cable from Slip Ring to Horn Push (188818)	77–56	1

C.10830	DIRECTION INDICATOR SWITCH (31250/A—TPS.1)	77–57	1	]
C.5560 C.5561	Escutcheon for D.I. Switch (311302) Eyelet for D.I. Switch (311303)	77–58 77–59	1 1	FOR DROP HEAD AND FIXED HEAD COUPES ONLY from Chassis No. 827001 to 827068 837001 to 837414 824001 to 83547
C.10831	HANDLE, OPERATING DIRECTION INDICATOR SWITCH (311301)	77–60	1	
C.11936	Screw, securing Handle to D.I. Switch (145591)	7761	1	J

C.13958	DIRECTION INDICATOR SWITCH	77-62	1 1	
C.14307	<b>Cover Assembly</b> (comprising Front and Rear Covers)		1	Fitted to Chassis No. 820001 and subs.
7521	Fixing Clip (with Screws, etc.) (54330333)		1	830001 and subs.
7522	Contact Set (348443)		1	> 827069 and subs.
7523	Spring, centring Pawl (348823)		1	837415 and subs. 824414 and subs.
C.16120	Striker Plate, for Direction Indicator Switch		1	835548 and subs.
C.14007/1	Screw, Set, mounting Striker Plate		2	1
C.723/A	Washer, Shakeproof, on Setscrews		2	Í
C.3377	Washer, Plain, on Setscrews		2	)

Part No.	Description	Plate No.	No. per Unit	Remarks
C.13508	WINDSCREEN WIPER MOTOR ASSEMBLY (073146/A-DR3)		1	FITTED TO R.H. DRIVE FIXED HEAD AND DROP HEAD COUPES ONLY.
7252	Motor only (75319/A)	7763	1 1	
7187 7188	Brush Gear (743171) Cover and Terminals (743924)		1	
7189 7190	Armature (743929) Coil (744907)		1	
7393	Shaft and Gear (744912)		1	
6555 7192	Connecting Rod (740563) Limit Switch (743846)		1	
7394	Rack and Cross Head (744254)	7764	1	
C.13619	WINDSCREEN WIPER MOTOR		1	FITTED TO L.H. DRIVE FIXED
	ASSEMBLY (073160-DR3)			HEAD AND DROP HEAD COUPES ONLY.
7229	Motor only (75308/A)		1	
	All other items as for Assembly C.13508			
C.14074 7395	WINDSCREEN WIPER MOTOR ASSEMBLY (073181/3) Rack and Cross Head (744256)		1	FITTED TO R.H. DRIVE OPEN CARS ONLY.
	All other items as for Assembly C.13508			
C.14136	WINDSCREEN WIPER MOTOR ASSEMBLY (073182/A)		1	FITTED TO L.H. DRIVE OPEN CARS ONLY.
7395	Rack and Cross Head (744256)		1	
	All other items as for Assembly C.13508			
C.12620	OUTER CASING, MOTOR TO WHEELBOX (745554)	77–65	1	FITTED TO L.H. DRIVE FIXED HEAD AND DROP HEAD COUPES ONLY from Chassis No. 837001 to 837156 834001 to 834394

Part No.	Description	Plate No.	No. per Unit	Remarks
C.13464	OUTER CASING, MOTOR TO WHEELBOX (747248)	77–65	1	FITTED ONLY TO DROP HEAD AND FIXED HEAD COUPES at Chassis No. 827001 and subs. 837157 and subs. 824001 and subs. 834395 and subs.
C.14056	OUTER CASING, MOTOR TO WHEELBOX (54710186)	77–65	1	FITTED TO OPEN CARS ONLY.
C.12821	OUTER CASING, WHEELBOX TO WHEELBOX (745555)	77–66	1	
C.5450	OUTER CASING WHEELBOX EXTENSION (740746)	77_67	1	
C.14472 3557 C.5522/2	WHEELBOX ASSEMBLY FOR WIND- SCREEN WIPERS (72715/A) Spindle and Gear (740786) Rubber Tube for Wheelbox Spindles (740711)	77–68	2	
C.JJ22/2	<b>Rubber Tube</b> for Wheelbox Spindles (740/11)		2	
C.13233	WIPER MOTOR BRACKET		1	FITTED ONLY TO L.H. DRIVE DROP HEAD AND FIXED HEAD COUPES from Chassis No. 837001 to 837156 834001 to 834394
BD.13652	WIPER MOTOR BRACKET ASSEMBLY	7769	1	FITTED ONLY TO DROP HEAD AND FIXED HEAD COUPES at Chassis No. 827001 and subs. 837157 and subs. 824001 and subs. 834395 and subs.

Part No.	Description	Plate No.	No. per Unit	Remarks
BD.14948	WIPER MOTOR BRACKET ASSEMBLY		1	FITTED TO ALL OPEN MODELS.
UFS.119/4R AW.102/T C.723/A	<b>Screw,</b> Set, securing Wiper to Bracket <b>Washer</b> , Plain, on Setscrews <b>Washer</b> , Shakeproof, on Setscrew		3 3 3	
724 <del>9</del>	ARM FOR WINDSCREEN WIPER (745650)	77–70	2	FITTED TO R.H. DRIVE CARS ONLY
7250	ARM FOR WINDSCREEN WIPER (745651)	77-71	2	FITTED TO L.H. DRIVE CARS ONLY
6562	BLADE FOR WINDSCREEN WIPER ARMS (54711614)	77-72	2	
C.9150	BATTERY (4022200/F11G)		2	
C.5539	BATTERY CABLE (POSITIVE TO EARTH) (812212)		1	
C.5535	BATTERY CABLE (NEGATIVE)		1	
C.9153	CABLE, ACROSS SCUTTLE, CON- NECTING BATTERIES (810374)		1	Fitted from Chassis No. 830001 to 831139 827001 to 827193 837001 to 837627 824001 to 824584 834001 to 835718
C.14329	CABLE, ACROSS SCUTTLE, CON- Necting Batteries (54940885)		1	Fitted to Chassis No. 820001 and subs. 831140 and subs. 827194 and subs. 837628 and subs. 824585 and subs.
C.2609	Screw, fixing Cable to Battery Posts (186111)		4	835719 and subs.

Part No.	Description	Plate No.	No. per Unit	Remarks
C.16178	HANDBRAKE AND BRAKE FLUID LEVEL WARNING LIGHT (38091/A)		1	]
C.16184 BD.1502/1	Bracket, mounting Warning Light Woodscrew, securing Bracket		1 2	Fitted to Chassis No.
C.16183	Escutcheon, for Warning Light		1	820071 and subs. 832120 and subs. 827540 and subs. 838754 and subs. 825179 and subs. 836744 and subs.
C.12833	SWITCH OPERATING WARNING LIGHT (31504/D)		1	
C.14152	CHASSIS HARNESS (839750)		1	FOR XK.150 MODELS ONLY.
C.14151	CHASSIS HARNESS (54940412)		1	FOR XK.150 'S' MODELS ONLY.
3571 C.2796	Snap Connector, 10 way, for Chassis Harness (850832) Bracket, securing Snap Connector to Wing Valance		1 1	FITTED TO R.H. DRIVE CARS.
3582 C.2797	Snap Connector, 20 way, for Chassis Harness (859220) Bracket, securing Snap Connector to Wing Valance		1 1	FITTED TO L.H. DRIVE CARS.
UCS.313/4H UCN.113/L C.721	Screw, Set, securing Connector Bracket Nut, on Setscrew Washer, Shakeproof, under Nut		4 4 4	-
C.13416	COVER FOR SNAP CONNECTORS		2	
UFS.119/4R C.723/A	Screw, Set, securing Covers to Wing Valances Washer, Shakeproof, on Setscrews		4 4	
C.12827	INSTRUMENT PANEL HARNESS (794601/B)		1	FITTED TO DROP HEAD AND FIXED HEAD COUPES from Chassis No. 827001 to 827071 837001 to 837433 824001 to 824419 834001 to 835565
C.14053	INSTRUMENT PANEL HARNESS (54940224)		1	FITTED TO L.H. DRIVE OPEN MODELS from Chassis No. 830001 to 830438

Part No.	Description	Plate No.	No. per Unit	Remarks
C.14252	INSTRUMENT PANEL HARNESS (54940683)		1	FITTED TO DROP HEAD AND FIXED HEAD COUPES from Chassis No. 827072 to 827463 837434 to 838457 824420 to 825038 835566 to 836489
C.14253	INSTRUMENT PANEL HARNESS (54940686)		1	FITTED TO OPEN MODELS from Chassis No. 820001 to 820055 830439 to 832105
C.14406	INSTRUMENT PANEL HARNESS		1	Fitted to Chassis No. 820056 and subs. 832106 and subs. 827464 and subs. 838458 and subs. 825039 and subs. 836490 and subs.
5.13042	BODY HARNESS (864678)		1	Fitted from Chassis No. 820001 to 820055 830001 to 832105 827001 to 827463 837001 to 838457 824001 to 825038 834001 to 836489
C.14409	BODY HARNESS		1	Fitted to Chassis No. 820056 and subs. 832106 and subs. 827464 and subs. 838458 and subs. 825039 and subs. 836490 and subs.
C.15269	ELECTRIC REV. COUNTER HARNES	5	1	Fitted to Chassis No. 820043 and subs. 832088 and subs. 827373 and subs. 838272 and subs. 824905 and subs. 836233 and subs.
C.16931	HANDBRAKE AND BRAKE FLUIE Level Warning Light Harnes (54946922)		1	
C.5643	GEARBOX HARNESS (825304)		1	

404

ELECTRICAL CABLES           C13043 C13044 C13045 C13045 C13045 C13045 C13045 C13045 C1411         Cable, for Boot Lid (84485) C1411 Cable, for L.H. Tail Lamp (994632)         1 1 1 1 1 1 1 1 1 1 1 1 1 1 1 1 1 1 1	Part No.	Description	Plate No.	No. per Unit	Remarks
C.13044 C.13045Cable, for R.H. Tail Lamp (\$94633)1Fitted from Chasis No. S2000 To 82205 B0000 To 82303 B3000 To 82303 B31000 To 82303 		ELECTRICAL CABLES			
C.14411Cable, for R.H. Tail Lamp11	C.13044	<b>Cable,</b> for L.H. Tail Lamp (994633)		1	820001 to 820055 830001 to 832105 827001 to 827463 837001 to 838457 824001 to 825038
C.14411       Cable, for R.H. Tail Lamp       1       B32764 and subs. B32434 and subs. B32438 and subs. C.5445         C.12895       Cable, for Interior Light Switch       1       FOR FIXED HEAD AND DROP HEAD COUPES ONLY.       DROP HEAD COUPES ONLY.         C.14897       Cable, for Interior Light Switch       1       FOR RIGHT HAND DRIVE CARS.         C.5555       Cable, for Petrol Pump (664679) C.9153       2         C.14329       Cable, for Battery Connector (810374)       1       Fitted from Chassis No. B32001 to 321539 B37001 to 321539 B37001 to 321539 B37010 to 325548 B34140 and subs. B37149 and subs. B37140 to 200556 B31140 to 200556 B311	C.14410	Cable, for L.H. Tail Lamp		1	
C.12895Cable, for Interior Light Switch1FOR FIXED HEAD AND DROP HEAD COUPES ONLY.C.9148Cable, for Horn Switch (862415/A)1FOR FIXED HEAD AND DROP HEAD COUPES ONLY.C.9148Cable, for Horn Switch (862415/A)1FOR RIGHT HAND DRIVE CARS.C.9109Cable, for Horn Switch (862416/A)1FOR RIGHT HAND DRIVE CARS.C.31306Cable, for Sidelamps (861268)2C.13046Cable, for Petrol Pump (86477)1C.9153Cable, for Battery Connector (910374)1C.14329Cable, for Battery Connector (54940885)1C.14329Cable, for Battery Connector (54940885)1C.14321Cable, for Starter Solenoid (999621)1C.16331Cable, for Flasher Lamp Extension (54945597)2C.14333Cable, for Heater Lead Extension (54945597)2C.16933Cable, for Brake Warning Light Extension (54946924)1Fitted from Chassis No. 820071 and subs. 821714 and subs. 822766823610 and subs. 823719 and subs.C.16933Cable, for Brake Warning Light Extension (54946924)1C.16934Cable, for Forglamp (86234/A) Cable, for Forglamp (86234/A) C.169342C.16934Cable, for Forglamp (86234/A) Cable, for Forglamp (86234/A) C.26122C.16934Cable, for Forglamp (86234/A) Cable, for Forglamp (86234/A) C.169352C.16935Cable, for Forglamp (864279) C.26122C.16936Cable, for Forglamp (864279) C.26122C.16937Cable, for Forglamp (86234/A) <br< td=""><td>C.14411</td><td><b>Cable,</b> for R.H. Tail Lamp</td><td></td><td>1</td><td>832106 and subs. 827464 and subs. 838458 and subs. 825039 and subs.</td></br<>	C.14411	<b>Cable,</b> for R.H. Tail Lamp		1	832106 and subs. 827464 and subs. 838458 and subs. 825039 and subs.
HEAD COUPES ONLY.C.9148Cable, for Horn Switch (862415/A)1FOR LEFT HAND DRIVE CARS.C.9109Cable, for Horn Switch (862416/A)1FOR RIGHT HAND DRIVE CARS.C.5555Cable, for Patrol Pump (864679)2C.9133Cable, for Battery Connector (810374)1Fitted from Chassis No.B30001 to B31739B37001 to B37627C.14329Cable, for Battery Connector (54940885)1Bitted to Chassis No.C.14329Cable, for Starter Solenoid (999621)1C.14331Cable, for Flasher Lamp Extension (54945597)2FOR CARS EXPORTED TOC.14333Cable, for Heater Lead Extension (54941042)1Fitted from Chassis No. 827194 and subs. 827195 and subs.C.14334Cable, for Brake Warning Light Extension (54946924)1Fitted to Chassis No. 82001 to 82001 to 82001 827195 to 836490C.16933Cable, for Brake Warning Light Extension (54946924)1Fitted to Chassis No. 82001 to 82001 and subs. 827194 to 8305. 827195 to 836490C.16933Cable, for Brake Warning Light Extension (54946924)1Fitted to Chassis No. 82001 to 8305. 831140 to 832016 832719 to 836490C.16933Cable, for Foglamp (862314/A) Cable, for Front Engine to Body and Engine to Chassis (803340)2C.2893Cable, for Forol Pump (864679) C.92952C.2895Earth Cable, for Front Flasher Lamps (86205)2C.2995Earth Cable, for Front Flasher Lamps (86205)2C.2995Earth Cable, for Front Flasher Lamps (86205)2C.2995 <td< td=""><td>C.13050</td><td>Cable, for Interior Light Door Switch</td><td></td><td>2</td><td></td></td<>	C.13050	Cable, for Interior Light Door Switch		2	
C.9109Cable, for Horn Switch (862416/A)1FOR RIGHT HAND DRIVE CARS.C.5555Cable, for Sidelamps (861268)2C.3046Cable, for Petrol Pump (864679)1Fitted from Chassis No.830001 to 831139837001 to 83719837001 to 83719C.9153Cable, for Battery Connector (810374)1Fitted from Chassis No.830001 to 83719C.14329Cable, for Battery Connector (54940885)1Fitted to Chassis No.83701 to 83718C.14321Cable, for Starter Solenoid (999621)1Fitted from Chassis No.835719 and subs.C.14333Cable, for Heater Lead Extension (54941042)1Fitted from Chassis No.82005 to 83719 and subs.C.14333Cable, for Brake Warning Light Extension (54946924)1Fitted to Chassis No.82005 to 83719 and subs.82114 to 83719 and subs.83719 to 8345882114 to 83210683719 to 83459C.14333Cable, for Brake Warning Light Extension (54946924)1Fitted to Chassis No.83001 ad subs.83071 to 83210683719 to 83458821794 to 8274648372164837797 to 8345983719 to 83459C.16933Cable, for Foglamp (862334/A)2C.2891Cable, for Foptrol Pump (864679)2C.2892Earth Cable, for Front Fighre Lamps (862205)2C.2893Earth Cable, for Front Fighre Lamps (862205)2	C.12895	Cable, for Interior Light Switch		1	
C.5555 C.5355 C.3046Cable, for Sidelampa (86/268) Cable, for Sidelampa (86/268)2 1 1C.9153Cable, for Battery Connector (810374)1Fitted from Chassis No. 830001 to 831139 837001 to 837617 827001 to 837618C.14329Cable, for Battery Connector (54940885)1Fitted tro Chassis No. 83762 and subs. 83762 and subs. 83761 and subs. 83762 and subs. 835719 and subs. 835719 and subs.C.16331Cable, for Starter Solenoid (999621)1C.16333Cable, for Heater Lead Extension (54945597)2FOR CARS EXPORTED TO SWITZERLAND.830001 no 832106 835719 and subs. 835719 and subs. 835719 to 836490C.14333Cable, for Heater Lead Extension (54941042)1Fitted from Chassis No. 8327194 to 832106 835719 to 836490C.16933Cable, for Brake Warning Light Extension (54946924)1Fitted to Chassis No. 832179 and subs. 832740 and subs. 833740 and subs. 833740 and subs. 833744 and subs.C.8841Cable, for F	C.9148	Cable, for Horn Switch (862415/A)		1	FOR LEFT HAND DRIVE CARS.
C.13046 C.9153Cable, for Petrol Pump (864/79) Cable, for Battery Connector (810374)1Fitted from Chassis No. 830001 to 837139 827001 to 837139 827001 to 837627 824001 to 837627 	C.9109	Cable, for Horn Switch (862416/A)		1	FOR RIGHT HAND DRIVE CARS.
C.9153       Cable, for Battery Connector (\$10374)       1       Fitted from Chassis No.         830001 to 821139       830001 to 821439         82001 to 827193       837001 to 824584         824001 to 824584       834001 to 824584         82001 to 825718       84001 to 824584         82001 to 825718       82001 to 825718         C.14329       Cable, for Battery Connector (54940885)       1         Fitted to Chassis No.       82001 to 837139         82701 to 837149       837114 and subs.         837114 and subs.       83001 to 837164         837114 and subs.       83001 to 837164         837114 and subs.       83011 to 837164         83714 to 8371					
C.5645Cable, for Starter Solenoid (999621)11110.1C.16331Cable, for Starter Solenoid (999621)1C.16333Cable, for Flasher Lamp Extension (54945597)2FOR CARS EXPORTED TO SWITZERLAND.C.14333Cable, for Heater Lead Extension (54941042)1Fitted from Chassis No. 820001 to 820055 831140 to 832106 					830001 to 831139 827001 to 827193 837001 to 837627 824001 to 824584
C.5645Cable, for Starter Solenoid (999621)1C.16331Cable, for Flasher Lamp Extension (54945597)2FOR CARS EXPORTED TO SWITZERLAND.C.14333Cable, for Heater Lead Extension (54941042)1Fitted from Chassis No. 820001 to 820055 831140 to 820156 837194 to 832106 83768 to 838458 8327194 to 827464 837628 to 838458 835719 to 836490C.16933Cable, for Brake Warning Light Extension (54946924)1Fitted to Chassis No. 82001 and subs. 	C.14329	<b>Cable,</b> for Battery Connector (54940885)		1	820001 and subs. 831140 and subs. 827194 and subs. 837628 and subs. 824585 and subs.
C.14333Cable, for Heater Lead Extension (54941042)1Fitted from Chassis No. 820001 to 820055 831140 to 832106 837628 to 838458 824585 to 825039 835719 to 836490C.16933Cable, for Brake Warning Light Extension (54946924)1Fitted to Chassis No. 820071 and subs. 832120 and subs. 832120 and subs. 8321540 and subs. 8325179 and subs. 838754 and subs. 838754 and subs. 	C.5645	Cable, for Starter Solenoid (999621)		1	835719 and subs.
C.16933 Cable, for Brake Warning Light Extension (54946924) 1 Fitted to Chassis No. 82071 Ad Subs. 837628 to 838458 824585 to 825039 835719 to 836490 1 Fitted to Chassis No. 820071 and subs. 832120 and subs. 8327540 and subs. 838754 and subs. 838754 and subs. 838754 and subs. 838754 and subs. 838754 and subs. 838754 and subs. 836744 and subs. C.2895 Earth Cable, for Petrol Pump (864679) C.2895 Earth Cable, for Front Flasher Lamps (862205) 2	C.16331	Cable, for Flasher Lamp Extension (54945597)		2	
C.8841 Cable, for Foglamp (862334/A) C.2612 Earth Cable, from Engine to Body and Engine to Chassis (859340) C.2895 Earth Cable, for Petrol Pump (864679) C.9128 Earth Cable, for Front Flasher Lamps (862205) C.9128 Earth Cable, for Front Flasher Lamps (862205)	C.14333	<b>Cable,</b> for Heater Lead Extension (54941042)		1	820001 to 820055 831140 to 832106 827194 to 827464 837628 to 838458 824585 to 825039
C.2612Earth Cable, from Engine to Body and Engine to Chassis (859340)2C.2895Earth Cable, for Petrol Pump (864679)1C.9128Earth Cable, for Front Flasher Lamps (862205)2	C.16933	<b>Cable, for Brake Warning Light Extension (54946924)</b>		1	820071 and subs. 832120 and subs. 827540 and subs. 838754 and subs. 825179 and subs.
C.2895Earth Cable, for Petrol Pump (864679)1C.9128Earth Cable, for Front Flasher Lamps (862205)2		Earth Cable, from Engine to Body and Engine to			
C.5204 Terminal, for Earth Cables (860019) 5		Earth Cable, for Petrol Pump (864679)			
	C.5204	Terminal, for Earth Cables (860019)		5	

# Part No.DescriptionPlate<br/>No.No. per<br/>UnitRemarksCABLE SLEEVESC.2783<br/>C.10650Sleeve, for Headlamp Cables and Petrol Pipe (859300)3<br/>1Sleeve, for Screen Wiper Motor (348272)1

#### **GROMMETS, ETC.**

C.2706	Grommet, for Screen Washer Tubes, Speedometer Cable, Bonnet Lock Control, Reverse Switch Cable, Sidelamp Cable (859059)
C.2707	Grommet. for Body Harness (859060)
C.2707	Grommet, at Dipper Switch mounting (859060)
C.2708	Grommet, for Panel Harness (859061)
C.5574	Grommet, for Petrol Drain Pipe and Screen Wiper Casing (740811)
C.977	Grommet, at rear of Body, for Body Harness (858065)
C.974	Grommet, for Petrol Pump, Petrol Pump Cable, Boot Lid Cable, Headlamp Cables and Reverse Switch Cable (858062)
C.975	Grommet, for Lamp Cables and Petrol Pump Cable (858063)
C.976	Grommet, for Chassis Harness and Rear Body Harness (858064)
C.1426	Grommet, for Panel Harness, Petrol Pipes, Oil Pres- sure and Water Thermometer Pipes, Petrol Pump Cable and Hydraulic Brake Pipes (858066)
C.1042	Grommet, for Heater Lead
513	Grommet, for Oil Pressure and Water Thermometer Pipes
C.2869	Grommet, for Chassis Harness

#### R.H. DRIVE CARS ONLY.

- .

#### RUBBER BOOTS AND PLUGS

C.4650	<b>Rubber Boot,</b> for Starter Motor and Starter Solenoid Terminals
C.5580	Rubber Boot, for Petrol Pump
C.5647	Rubber Plug
C.5648	Rubber Plug

NOT REQUIRED WHEN RADIO

Part No.	Description	Plate No.	No. per Unit	Remarks
	CLIPS			
C.1040/2 C.1040/9	<b>Clip</b> , securing Battery Cables <b>Clip</b> , securing Starter Switch Cable, Dip Switch Cable, Speedo Cable to Bracket, Dynamo Cable to Wing Valance, Boot Lid Cable and Petrol Feed Pipe		2 7	
C.1543/7 C.1040/8	Clip, for Speedometer Cable Clip, securing Distributor Cable, Dynamo Cable and Reverse Switch Connector		1 3	
C.1040/13 C.1040/10 C.1040/12	Clip, for Brake Warning Light Cables Clip, for Rev. Counter Harness Clip, for Starter Solenoid Cable, Dip Switch Cable,		2 1 10	
C.1040/21	Battery Cable, Petrol Feed Pipe, Radiator Overflow Pipe and Front Flasher Cables Clip, for Flexible Breather Pipe		10	
C.1040/17 C.1040/24 C.1040/25	Clip, for Battery Cables, and Front Flasher Lamp Clip, for Brake Pipe on Rear Axle		8	
C.1040/16 C.1040/16 C.1040/29 C.1071/2	Clip, for Battery Cables to Bulkhead Clip, for Front Lamp and Body Harnesses Clip, for Clutch Hydraulic Pipe		3	
C.1071/12 C.1069/1 C.1069/1	Clip, securing Lamp Cables and Body Harness Clip, for Distributor Cable Clip, securing Dip Switch Cable		1	L.H. DRIVE CARS ONLY.
C.1543/8 C.11945 UFS.319/5H	Clip, securing Battery Cable Clip, securing Petrol Tank Harness to Chassis Frame Clip, securing Thermometer Pipe to Engine Screw, Set, for fixing Cable Clips		3 4 13	
UFN.119/L C.723/A BD.1502/2	Nut, on Setscrews Washer, Shakeproof, under Nuts Screw, Wood, fixing Boot Lid Cable Clips		13 13 13	
BD.1229/7 UFS.125/5R UFN.125/L	Screw, Self-Tapping, for Dip Switch Cable Clip Screw, Set, securing Wiper Motor Earth Cable Nut, on Setscrew		1	
C.724	Washer, Shakeproof, under Nut		1	

C.13379	BRACKET FOR SPEEDOMETER CABLE CLIP	_ 1
UFS.119/4R	Screw, Set, securing Bracket	2
UFN.119/L	Nut, on Setscrews	2
C.723/A	Washer, Shakeproof, on Setscrews	2

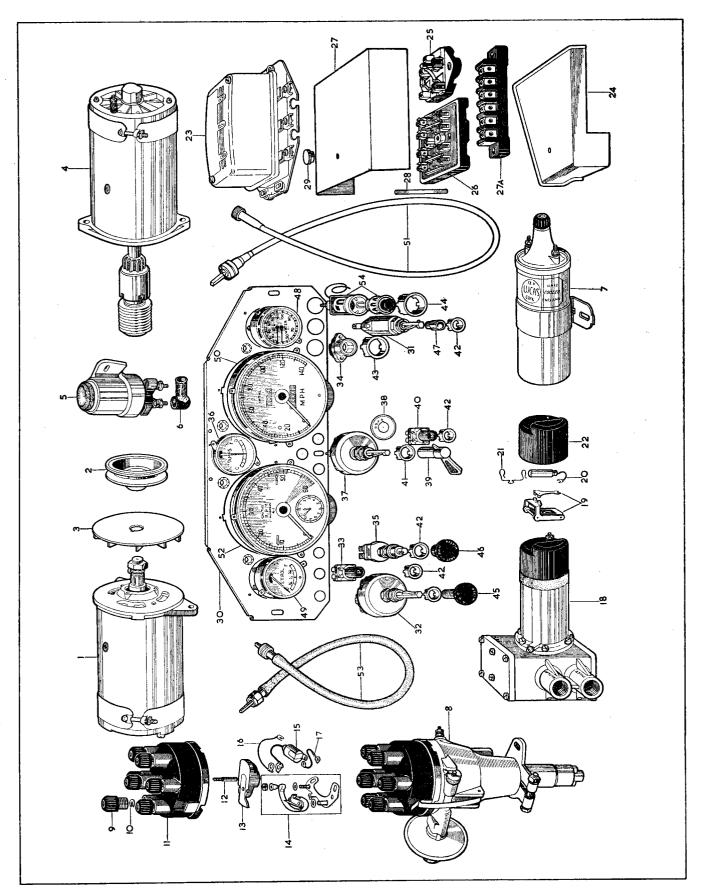


PLATE 76

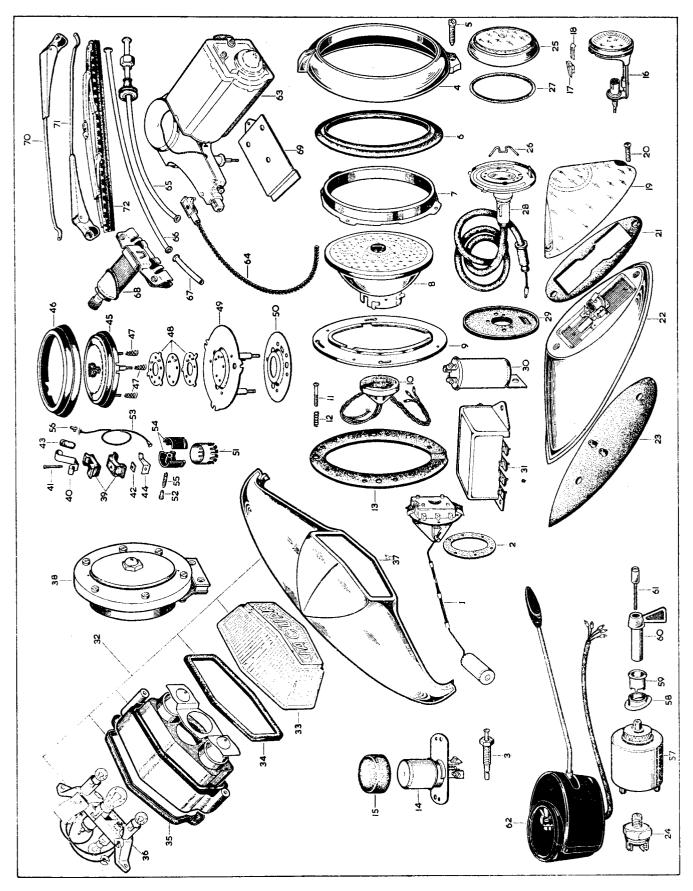


PLATE 77

#### AUTOMATIC TRANSMISSION ELECTRICAL EQUIPMENT FOR XK.150 MODELS

			FOR	XK.150 MODELS
Part No.	Description	Plate No.	No. per Unit	Remarks
C.10980	STARTER MOTOR (26097/D-M.45G)		1	
5924	Armature (271780)		1	
2804 2811	Brush (Set of 2) (255659) Spring for Brush Tension (Set of 2) (270004)		1	
5927	Pinion and Sleeve Assembly (291104)		1	
5929 2819	<b>Spring,</b> Pinion retaining (291550) Field Coil (271306)		1	
6653	Bracket, Commutator End (271305)		1	
2801 5925	Bush for Commutator End Bracket (255491) Bracket, Driving End (271939)		1	
3370	Bush, for Driving End Bracket (256112)		1	
2826 5928	Drive Assembly (291551) Main Spring (291448)		1	
6545	<b>Cap</b> , Shaft (255854)		1	
7007	Cover Band (270294)		1	
C.2692	STARTER SOLENOID SWITCH		1	
	(76411/EST.950)			
C.7857	<b>Cover,</b> under Solenoid Rubber Cover (761789)		1	
C.6856	THROTTLE SWITCH, BETWEEN CAR- BURETTERS, FOR ANTI-CREEP CUT-		1	]
	OUT (527260)			Fitted from Engine No.
C.5573	<b>Conversion Lead</b> for Throttle Switch (860945)		1	V.1001 to V.7246
			·	
C.15270	THROTTLE SWITCH, BETWEEN CAR		1	Fitted to Engine No. V.7247 and subs.
	BURETTERS, FOR ANTI-CREEP CUT- OUT (31931/A)			VA. 1001 and subs.
C.12750	SOLENOID VALVE, ON CHASSIS FRAME, FOR ANTI-CREEP CONTROL		1	
	(76502/D-BVS.1)			
			4	
C.7673	Adaptor, in end of Solenoid Valve		1	
C.2296/8	Adaptor, in end of Solenoid Valve Copper Washer, under Adaptor		1	

## **AUTOMATIC TRANSMISSION** ELECTRICAL EQUIPMENT

Part No.	Description	Plate No.	No. per Unit	Remarks
C.6858	SWITCH, ON TRANSMISSION CASE FOR ANTI-CREEP PRESSURE CON- TROL (527394)		1	Fitted from Engine No. V.1001 to V.7246
C.12751	SWITCH, ON TRANSMISSION CASE For Anti-Creep pressure con- trol (31393/A—HPS.1)		1	Fitted to Engine No. V.7247 and subs. VA. 1001 and subs.
C.12740	SOLENOID FOR INTERMEDIATE		1	Fitted from Chassis No.
	SPEED HOLD (76459/A-8.S)			830001 to 830691 827001 to 827117 837001 to 837485 824001 to 824462 834001 to 835609
C.13991	SOLENOID FOR INTERMEDIATE SPEED HOLD (76516/A—11.S)	-	1	Fitted to Chassis No. 820001 and subs. 830692 and subs. 827118 and subs. 837486 and subs. 824463 and subs. 835610 and subs.
UFS.319/4H AG.102/X	Screw, Set, securing Solenoid Washer, Spring, on Setscrews		2 2	<b>} 3 required when Solenoid C.12740 is</b> ∫ fitted.
C.12558	MANUAL SWITCH, OPERATING INTERMEDIATE SPEED HOLD		1	

Escutcheon for Manual Switch (marked ''Intermediate Speed Hold'' ''In-Out'') C.12570

SOLENOID

1

#### AUTOMATIC TRANSMISSION ELECTRICAL EQUIPMENT FOR XK.150 MODELS

			FOR XK.150 MODELS			
Part No.	Description	Plate No.	No. per Unit	Remarks		
C.13611	SWITCH, OPERATING REVERSE LIGHT AND STARTER CUT-OUT		1			
C.13602	Bracket, mounting Switch		1	Fitted from Chassis No. 830001 to 831139 827001 to 827193 837001 to 837627 824001 to 824584 834001 to 835718		
C.14582	Bracket, mounting Switch		1	Fitted to Chassis No. 820001 and subs. 831140 and subs. 827194 and subs. 837628 and subs. 824585 and subs. 835719 and subs.		
UFS.119/3R	Screw, Set, securing Switch to Bracket		1			
UFN.119/L C.723/A	Nut, on Setscrew Washer, Shakeproof, under Nut		1 1 2			
UFS.125/3R C.72 <del>4</del>	Screw, Set, mounting Bracket to Dash Washer, Shakeproof, on Setscrew		2 2			
C.12806	MARK I SPEEDOMETER (Z.46733) (CALIBRATED IN MILES)		1	SUITABLE FOR FIXED HEAD AND DROP HEAD COUPES FITTED WITH 3.54 : 1 REAR AXLE RATIO.		
C.12807	MARK I SPEEDOMETER (Z.46775) (CALIBRATED IN KILOS)		1	SUITABLE FOR FIXED HEAD AND DROP HEAD COUPES FITTED WITH 3.54 : 1 REAR AXLE RATIO.		
C.14050	MARK II SPEEDOMETER (SN.6364/04) CALIBRATED IN MILES)		1	SUITABLE FOR ALL CARS FITTED WITH 3.54 : 1 REAR AXLE RATIO.		
C.14051	MARK II SPEEDOMETER (SN.6364/05) (CALIBRATED IN KILOS)		1	SUITABLE FOR ALL CARS FITTED WITH 3.54 : 1 REAR AXLE RATIO.		
	NOTE.—To ensure that the correct Speedometer is supplied by Jaguar Spares Department, IT IS IMPORTANT WHEN ORDERING to quote the number printed on the dial of the displaced instrument.					
	On some specially calibrated instruments, the number is printed on the back of the Speedo- meter Casing.					

## AUTOMATIC TRANSMISSION ELECTRICAL EQUIPMENT

FOR XK.150 MODELS

Part No.	Description	Plate No.	No. per Unit	Remarks
C.12544	FLEXIBLE SPEEDOMETER CABLE, COMPLETE (SMITH DF.1302/00/54)		1	
6972 6973	Inner Cable only (DI/1314/00/54) Outer Cable only (DO/1314/00/54)		1 1	
C.14257	INSTRUMENT PANEL HARNESS (54940688)		1	Fitted from Chassis No. 820001 to 820055 830001 to 832105 827001 to 827463 837001 to 838457 824001 to 825038 834001 to 836489
C.14408	INSTRUMENT PANEL HARNESS		1	Fitted to Chassis No. 820056 and subs. 832106 and subs. 827464 and subs. 838458 and subs. 825039 and subs. 836490 and subs.
C.12835 C.13348	GEARBOX HARNESS Connector, for Gearbox Harness		1	
C.1040/14 C.1040/27	CLIPS Clip, securing Gearbox Harness Clip, securing Gearbox Harness		2	

#### GROMMETS

C.5574

Grommet, for Gear Control Cable

Any electrical items not covered in these pages for Automatic Transmission cars will be found on the pages marked "STANDARD TRANS-MISSION". 1

## OVERDRIVE TRANSMISSION ELECTRICAL EQUIPMENT

Part No.	Description	Plate No.	No. per Unit	Remarks
C.1083	SWITCH, ON GEARBOX TOP COVER, OPERATING REVERSE LIGHT AND TOP GEAR FOR OVERDRIVE UNIT (31077/E—SS.10/1)		2	1 ONLY REQUIRED WHEN OVER- DRIVE UNIT IS MANUALLY CONTROLLED.
C.4531	Gasket, for Switches		2	J
C.12833	OVERDRIVE THROTTLE SWITCH (31504/A—12SA)		1	NOT REQUIRED WHEN OVER- DRIVE UNIT IS MANUALLY OPERATED.
C.7471	SOLENOID FOR OVERDRIVE UNIT (76505/BTGS.1)		1	
C.12898	MARK I SPEEDOMETER (Z.46732) (CALIBRATED IN MILES)		1	SUITABLE FOR FIXED HEAD AND DROP HEAD COUPES FITTED WITH 4.09 : 1 REAR AXLE RATIO.
C.12899	MARK I SPEEDOMETER (Z.46773) (CALIBRATED IN KILOS)		1	SUITABLE FOR FIXED HEAD AND DROP HEAD COUPES FITTED WITH 4.09 : 1 REAR AXLE RATIO.
C.14046	MARK II SPEEDOMETER (SN.6364/02) (CALIBRATED IN MILES)		1	SUITABLE FOR ALL CARS FITTED WITH 4.09 : 1 REAR AXLE RATIO.
C.14047	MARK II SPEEDOMETER (SN.6364/03) (CALIBRATED IN KILOS) NOTE.—To ensure that the correct Speedometer is supplied by Jaguar Spares Department, IT IS IMPORTANT WHEN ORDERING to quote the number printed on the dial of the displaced instrument. On some specially calibrated instruments, the number is printed on the back of the speedo- meter casing.		1	SUITABLE FOR ALL CARS FITTED WITH 4.09 : 1 REAR AXLE RATIO.

## OVERDRIVE TRANSMISSION ELECTRICAL EQUIPMENT

Part No.	Description	Plate No.	No. per Unit	Remarks
C.11964	SPEEDOMETER CABLE (DF.1110/00/57)		1	
6276 6277	Inner Cable only (DI/1110/00/57) Outer Cable only (DO/1110/00/57)		1 1	
		, · ·		
C.8600	RIGHT ANGLE DRIVE GEARBOX (X80630)		1	
C.13362	GEARBOX HARNESS (864755)		1	) NOT REQUIRED WHEN OVER- DRIVE UNIT IS MANUALLY
C.13348	<b>Cable,</b> for Connection of Gearbox Harness (864753)		1	CONTROLLED.
				X
		*		
C.14255	INSTRUMENT PANEL HARNESS (54940687)		1	Fitted from Chassis No. 820001 to 820054 830001 to 832103 827001 to 827462 837001 to 838431 824001 to 825034
		x		834001 to 836456
			I	
C.16165	INSTRUMENT PANEL HARNESS (54943702)	·	1	Fitted to Chassis No. 820055 and subs. 832104 and subs. 827463 and subs. 838432 and subs. 825035 and subs. 836457 and subs.
C.12829	RELAY FOR OVERDRIVE UNIT (33174/BSB.60)	•	1	NOT REQUIRED WHEN OVER- DRIVE UNIT IS MANUALLY CONTROLLED but fitted from Chassis No. 820001 to 820054 830001 to 822054 837001 to 827462 837001 to 838431 824001 to 836456

## OVERDRIVE TRANSMISSION ELECTRICAL EQUIPMENT

Part No.	Description	Plate No.	No. per Unit	Remarks
C.16164	RELAY FOR OVERDRIVE UNIT (33199/A—6.RA)		. 1	NOT REQUIRED WHEN OVER- DRIVE UNIT IS MANUALLY CONTROLLED but fitted to Chassis No. 820055 and subs. 832104 and subs. 827463 and subs. 838432 and subs. 838432 and subs. 836457 and subs.
C.12832 C.13008	SWITCH, OPERATING OVERDRIVE UNIT (81053—JSB) Escutcheon (marked "Overdrive" "In-Out")		1	NOT REQUIRED WHEN OVER- DRIVE UNIT IS MANUALLY CONTROLLED.
C.14443 UFS.125/4R C.724	BRACKET, MOUNTING RELAY Screw, Set, securing Bracket Washer, Shakeproof, on Setscrew		1 2 2	NOT REQUIRED WHEN OVER- DRIVE UNIT IS MANUALLY CONTROLLED but fitted to Chassis No. 820056 and subs. 832106 and subs. 832464 and subs. 838458 and subs. 825039 and subs.
UFS.419/3H UFN.119/L C.723/A	<b>Screw,</b> Set, mounting Relay Nut, on Setscrew Washer, Shakeproof, under Nuts		2 2 2	B36490 and subs.         NOT REQUIRED WHEN OVER-         DRIVE UNIT IS MANUALLY         CONTROLLED.

CLIPS

C.1040/9

Clip, for Speedometer Cable

Any electrical items not covered in these pages for Overdrive Transmission cars will be found on the pages marked "STANDARD TRANS-MISSION". 1

#### ELECTRICAL EQUIPMENT FOR XK.150 'S' MODELS

Part No.	Description	Plate No.	No. per Unit	Remarks
C.9688/1	PETROL PUMP (4644/1AUA.52)		2	
C.800 C.2539/1 FW.205/T C.974	<b>Stud</b> , for mounting of Petrol Pumps <b>Nut</b> , on Studs <b>Washer</b> , Plain, on Studs <b>Grommet,</b> for mounting of Petrol Pumps		4 4 8 4	
C.14270 C.2895 C.5580	Cable, linking Petrol Pumps Earth Cable, for Petrol Pumps Rubber Boot, on Pump Connections		1 2 2	

#### C.14151 CHASSIS HARNESS

C.1040/5 Clip, securing Chassis Harness

C.16932

#### HARNESS FOR HANDBRAKE AND BRAKE FLUID LEVEL WARNING LIGHT (54946923)

Fitted to Chassis No. 820071 and subs. 832120 and subs. 827540 and subs. 838754 and subs. 825179 and subs. 836744 and subs.

1

1

C.13570

#### CHECK VALVE ASSEMBLY, IN MANI-FOLD, FOR WINDSCREEN WASHER CONNECTION (770779)

# ELECTRICAL EQUIPMENT

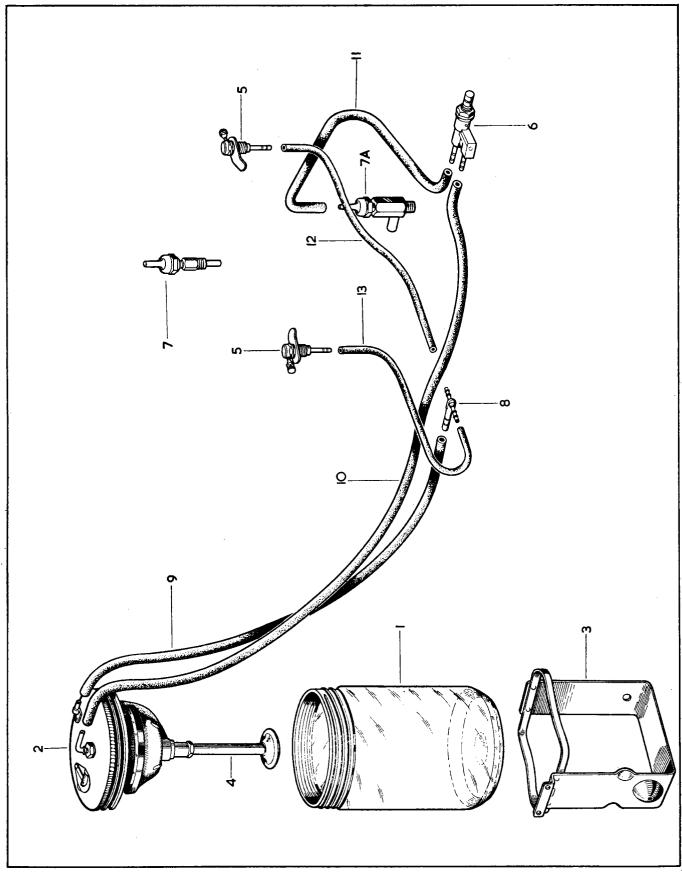
Part No.	Description	Plate No.	No. per Unit	Remarks
C.14268 C.11906 C.5452 6477 6478 6477 6060 C.11990 C.11991 6480 6481 6482 6483 6484 6483 6484 6485 6484 6485 6486 6487 6487 6493 6804 6493 6804 6497 6496 6497 6497 6497 6501 2943	DISTRIBUTOR (40616A/BDMBZ.6A) Nut, for connection of High Tension Cables (410600) Washer (Copper) for end of High Tension Cables Clamping Plate (423605) Screw (415087) Cap (418857) Brush and Spring inside Cap (418856) Rotor (418726) Contact Set (420197) Condenser (423871) Base Plate (419980) Bearing, for Base Plate (420375) Star Spring (496058) Circlip, fixing Base (496059) Terminal Pin, Low Tension (407019) Insulating Bush, Low Tension Terminal (408927) Insulating Bush, Low Tension Terminal (405319) Insulating Bush (419920) Lead, Low Tension (419021) Lead, Earth (419023) Cam (496079) Spring, Auto Advance (416108/S) Weight, Auto Advance (4160033/S) Shaft and Action Plate (419741) Knurled Nut, adjusting Vacuum Control (419087) Spring Ratchet (421825) Return Spring (149086) Vacuum Unit (423461) Bearing (189272) Bush (419673) Clip, securing Cap (421824) Oil Seal (418723) Driving Dog (410601)		1 7 7 1 1 1 1 1 1 1 1 1 1 1 1 1 1 1 1 1	FOR 3.4 LITRE ENGINES WITH 9:1 COMPRESSION RATIO.
C.14952 8394	DISTRIBUTOR (40670/A—DMBZ.6A) Springs, Auto Advance (54411425) All other items are as for Distributor C.14268.		1 1 set	FOR 3.4 LITRE ENGINES WITH 8 : 1 COMPRESSION RATIO.
C.14269 8395 8235	DISTRIBUTOR (40617A/D—DMBZ.6A) Vacuum Unit (54412348) Springs, Auto Advance (54410416) All other items are as for Distributor C.14268.		1 1 1 set	FOR 3.8 LITRE ENGINES WITH 9:1 COMPRESSION RATIO.
C.14156 UFS.125/4R EG 104/X	BRACKET ASSEMBLY, MOUNTING IGNITION COIL Screw, Set, securing Bracket to Barrel Nuts on Inlet Manifold Washer, Spring, on Setscrews		1 2 2	
FG.104/X UFN.125/L C.724 FW.104/T	Washer, Spring, on Setscrews Nut, securing Coil to Bracket Washer, Shakeproof, under Nuts Washer, Plain, under Shakeproof Washers Any Electrical items not covered in these pages for XK.150 'S' models will be found in the pages marked "STANDARD TRANSMISSION"		2 2 2 2	

## WINDSCREEN WASHER

Part No.	Description	Plate No.	No. per Unit	Remarks
C.14334	WINDSCREEN WASHER UNIT COMPLETE		1	
C.10127/1	RESERVOIR PUMP AND BRACKET ASSEMBLY (800051)		1	
C.10127/2 C.10127/3 C.10127/5 C.10127/6	Reservoir Pump Bracket, holding Reservoir Strainer Tube Assembly	78 1 78 2 78 3 78 4	1 1 1 1	
UFS.419/8H C.4551 UFN.119/L C.723/A	Screw, Set, securing Reservoir Distance Piece, on Setscrews Nut, on Setscrews Washer, Shakeproof, under Nuts		3 3 3 3	4 <sup>14</sup>
C.5473/4	JET ASSEMBLY (X.78778)	78– 5	2	
C.5472/7	WINDSCREEN WASHER CONTROL BUTTON	78- 6	1	
C.13570	CHECK VALVE ASSEMBLY AT REAR OF INLET MANIFOLD (770779)	78– 7	1	Fitted from Chassis No. 820001 to 820016 830001 to 831898 827001 to 827271 837001 to 837940 824001 to 824741 834001 to 835934 AND TO ALL XK.150 'S' MODELS
C.14715	CHECK VALVE ASSEMBLY AT REAR OF INLET MANIFOLD		7A 1	Fitted to Chassis No. 820017 and subs. 831899 and subs. 827272 and subs. 837941 and subs. 824742 and subs. 835935 and subs. NOT REQUIRED FOR XK.150 'S MODELS

## WINDSCREEN WASHER

Part No.	Description	Plate No.	No. per Unit	Remarks
C.5473/6	'T' PIECE AT JUNCTION OF FLUID PIPES (X.87223/1)	78- 8	1	
C.13260/1	TUBE FROM CONNECTION ON PUMP TO'T'(81846×50″ LONG)	78- 9	1	
C.13260/1	TUBE FROM CONNECTION ON PUMP TO CONTROL BUTTON (81846×50″ LONG)	78–10	1	
C.13260/2	TUBE FROM CONTROL BUTTON TO CHECK VALVE ON INLET MANIFOLD (81846×28″ LONG)	78–11	1	
C.13260/4	TUBE FROM 'T' PIECE TO R.H. JET (F.15×36″ LONG)	78–12	1	
.14334/1		78–13	1	





art No.	Description	Plate No.	No. per Unit	Remarks
C.17421	ADAPTOR, IN WATER MANIFOLD, FOR HEATER FEED		1	Fitted from Chassis No. 830001 to 831139 827001 to 827193
.2296/1	Washer (Copper) on Adaptor		1	837001 to 837627 824001 to 824584 834001 to 835718
.4397	HOSE, FROM ADAPTOR IN WATER MANIFOLD TO CONTROL VALVE		1	FOR XK.150 MODELS ONLY Fitted from Chassis No. 830001 to 831139 827001 to 827193 837001 to 837627 824001 to 824584 834001 to 835718
.11730	HOSE, FROM ADAPTOR IN WATER MANIFOLD TO CONTROL VALVE		1	FITTED ONLY TO L.H. DRIVE OPEN XK.150 'S' MODELS from Chassis No. 830336 to 831139
.4392	VALVE, CONTROLLING WATER SUPPLY TO HEATER		1	Fitted from Chassis No. 830001 to 831139 827001 to 827193
4393 5233/1	<b>Knob,</b> for operation of Water Valve <b>Screw,</b> Set, securing Knob		1 1	837001 to 837627 824001 to 824584 834001 to 835718
.12945	BRACKET MOUNTING WATER VALVE TO MANIFOLD		1	FOR XK.150 MODELS ONLY Fitted from Chassis No. 830001 to 831139
.12947 .725	<b>Screw,</b> Set, securing Bracket to Barrel Nuts on Inlet Manifold <b>Washer,</b> Shakeproof, on Setscrews		2 2	827001 to 827193 837001 to 837627 824001 to 824584 834001 to 835718
.14130	BRACKET ASSEMBLY MOUNTING WATER VALVE TO MANIFOLD		1	FITTED ONLY TO L.H. DRIVI
.12947	Screw, Set, securing Bracket to Barrel Nuts on Inlet		2	OPEN XK.150 'S' MODELS from Chassis No. 830336 to 831139
.725	Manifold Washer, Shakeproof, on Setscrews		2	]

Part No.	Description	Plate No.	No. per Unit	Remarks
C.12941	HOSE FROM CONTROL VALVE TO HEATER UNIT		1	Fitted from Chassis No. 830001 to 831139 827001 to 827193
C.2905/2 C.2905/1	<b>Clip,</b> securing Hose to Adaptor and Control Valve <b>Clip,</b> securing Hose to Control Valve and Heater Unit		2 2	837001 to 837627 824001 to 824584 834001 to 835718
C.8886/1	CAR HEATER ASSEMBLY (CHS.620/48)		1	
2.4391 ™.104/L G.104/X ™.104/T JFS.319/4H JFN.119/L 2.723/A	Sealing Rubber, on Pipes of Heater Unit Nut, securing Heater Unit Washer, Spring, under Nuts Washer, Plain, under Spring Washers Screw, Set, securing Heater Motor Earth Lead Nut, on Setscrew Washer, Shakeproof, under Nut		2 3 3 1 1 1	Fitted from Chassis No. 830001 to 831139 827001 to 827193 837001 to 837627 824001 to 824584 834001 to 835718
D.8888	HOSE FROM HEATER UNIT TO RETURN PIPE AT R.H. SIDE OF CYLINDER BLOCK		1	
C.13232	RETURN PIPE AT R.H. SIDE OF CYLINDER BLOCK		1	Fitted from Chassis No. 830001 to 831139 827001 to 827193 837001 to 837627 824001 to 824584 834001 to 835718
C.4837 IS.119/4D IN.119/L C.723/A	Clip, securing Return Pipe Screw, Set, securing Clips to Return Pipe Nut, on Setscrews Washer, Shakeproof, under Nuts		2 2 2 2	
.11730	HOSE FROM RETURN PIPE TO ELBOW ON WATER PUMP		1 ~	
2905/1 2905/2	Clip, securing Hoses to Heater Unit and Return Pipe Clip, securing Hose to Elbow on Water Pump		3 1	Fitted from Chassis No. 830001 to 831139 827001 to 827193 837001 to 837627
.7631	ELBOW ADAPTOR, ON WATER PUMP, FOR HEATER RETURN		1	824001 to 8354584 834001 to 835718
C.7733 NB.125/9D C.724	Gasket, under Adaptor Bolt, securing Adaptor Washer, Shakeproof, on Bolts		1 2 2	

----

Part No.	Description	Plate No.	No. per Unit	Remarks
BD.6521	DEMISTER OUTLET ASSEMBLY FOR HEATER UNIT		1	]
BD.711/ <del>1</del>	Screw, Self Tapping, securing Outlet		2	
BD.13154	DEMISTER ASSEMBLY FOR L.H. SIDE OF WINDSCREEN		1	Fitted from Chassis No. 830001 to 831139 827001 to 827193 837001 to 837627 824001 to 824584 834001 to 835718
BD.13155	DEMISTER ASSEMBLY FOR R.H. SIDE OF WINDSCREEN		1	
BD.711/2	Screw, Self Tapping, securing Demisters		4	J
BD.13546 BD.5281/1	HOSE, 17 <sup>1</sup> / <sub>2</sub> " LONG, CONNECTING HEATER UNIT TO L.H. DEMISTER HOSE, 25" LONG, CONNECTING HEATER UNIT TO R.H. DEMISTER		1	FITTED ONLY TO L.H. DRIVE OPEN CARS from Chassis No. 830001 to 831139
BD.13546	HOSE, 17½" LONG, CONNECTING Heater Unit to L.H. Demister		1	FITTED TO DROP HEAD AND FIXED HEAD COUPES ONLY from Chassis No. 827001 to 827193 837001 to 837627
3D.13547	HOSE, 9½" LONG, CONNECTING Heater Unit to R.H. Demister		1	837001 to 837627 824001 to 824584 834001 to 835718
C.17421 C.2296/1	ADAPTOR, IN WATER MANIFOLD, FOR HEATER FEED Washer (Copper) on Adaptor	79- 1	1 1	Fitted to Chassis No. 820001 and subs. 831140 and subs. 827194 and subs. 837628 and subs. 824585 and subs.

Part No.	Description	Plate No.	No. per Unit	Remarks
BD.215/2	ELBOW HOSE FROM ADAPTOR IN WATER MANIFOLD TO HEATER PIPE ON DASH	79– 2	1	FITTED TO XK.150 MODELS ONLY at Chassis No. 820001 and subs. 831140 and subs.
C.2905/2	Clip, securing Hose		2	827194 and subs. 837628 and subs. 824585 and subs. 835719 and subs.
C.8888	HOSE FROM ADAPTOR IN WATER MANIFOLD TO HEATER PIPE ON		1	FITTED TO XK.150 'S' MODELS
	DASH			at Chassis No. 820005 and subs.
C.2905/2	Clip, securing Hose		2	<ul> <li>831140 and subs.</li> <li>827334 and subs.</li> <li>837993 and subs.</li> <li>824789 and subs.</li> <li>835961 and subs.</li> </ul>
C.14207	HEATER FEED PIPE ON DASH	79- 3	1	) Fitted to Chassis No.
C.14326 UFS.119/4R UFN.119/L C.723/A AW.102/T	Clip, securing Feed Pipe to Dash Screw, Set, securing Clips to Pipe and Dash Nut, securing Clips on Pipe Washer, Shakeproof, on Setscrews Washer, Plain, at Clip to Pipe fixing		2 4 2 4 2	820001 and subs. 831140 and subs. 827194 and subs. 837628 and subs. 824585 and subs. 835719 and subs.
C.4397	HOSE FROM FEED PIPE TO WATER CONTROL VALVE	79- 4	1	Fitted to Chassis No. 820001 and subs.
C.2905/2	Clip, securing Hose		2	831140 and subs. 827194 and subs. 837628 and subs. 824585 and subs. 835719 and subs.
C.9927	WATER CONTROL VALVE ASSEMBLY (FHW1272/22)	79- 5	1	Fitted to Chassis No. 820001 and subs.
UFS.419/5H	Screw, Set, securing Control Valve to Bracket		2 2	831140 and subs. 827194 and subs.
UFN.119/L C.723/A	Nut, on Setscrews Washer, Shakeproof, under Nuts		2 2	837628 and subs. 824585 and subs. 835719 and subs.

Part No.	Description	Plate No.	No. per Unit	Remarks
C.14324	FEED PIPE, FROM CONTROL VALVE TO RADIATOR	79- 6	1	]
C.9928	<b>Rubber Sealing Ring</b> on Pipe, at connection to Control Valve	79– 7	1	Fitted to Chassis No. 820001 and subs. 831140 and subs. 827194 and subs. 837628 and subs. 824585 and subs. 835719 and subs.
BD.215/2	ELBOW HOSE, CONNECTING FEED PIPE TO RADIATOR	7 <b>9</b> - 8	1	
C.2905/2	Clip, securing Hose		2	}

C.9288	WATER RADIATOR FOR HEATER	79- 9	1	Fitted to Chassis No. 820001 and subs.
BD.15046 BD.15378/1	Mounting Plate, for Water Radiator Sealing Felt, for Radiator Mounting Plate	79–10	1	831140 and subs. 827194 and subs.
BD.711/9	Screw, Self Tapping, securing Radiator Mounting Plate to Dash		10	837628 and subs. 824585 and subs.
BD.8536/1	Spire Nut, on Self-Tapping Screws		10	) 835719 and subs.

C.9290 BD.15049 BD.711/9 BD.8536/1 BD.15378/1	ELECTRIC MOTOR FOR HEATER FAN Mounting Plate, for Heater Motor Screw, Self-Tapping, securing Mounting Plate to Dash Spire Nut, on Self-Tapping Screws Sealing Felt, for Mounting Plate	79–11 79–12	1 5 5 1	Fitted to Chassis No. 820001 and subs. 831140 and subs. 827194 and subs. 837628 and subs. 824585 and subs. 835719 and subs.
C.9291	FAN ON HEATER MOTOR	79–13	1	
UFS.419/8D C.10103 C.10102 AW.102/T UFN.119/L	Screw, Set, securing Heater Motor to Mounting Plate Rubber Ring, on Setscrews, cushioning Heater Motor Felt Washer, sealing Heater Motor Washer, Plain, on Setscrews Nut, on Setscrews		3 6 1 6 3	

Part No.	Description	Plate No.	No. per Unit	Remarks
BD.215/2	ELBOW HOSE, CONNECTING WATER RADIATOR TO REAR RETURN PIPE ON DASH	79–14	1	
C.2905/2	Clip, securing Elbow Hose		2	
C.14206	REAR RETURN PIPE ON DASH	79–15	1	Fitted to Chassis No. 820001 and subs. 831140 and subs. 827194 and subs.
C.14325 UFS.119/4R UFN.119/L C.723/A	<b>Clip</b> , securing Rear Return Pipe to Dash <b>Screw</b> , Set, securing Pipe and Clips to Dash <b>Nut</b> , on Setscrews <b>Washer</b> , Shakeproof, under Nuts		2 2 2 2	837628 and subs. 824585 and subs. 835719 and subs.
C.11730	HOSE, CONNECTING REAR RETURN PIPE TO FRONT RETURN PIPE ON CYLINDER BLOCK	79–16	1	
C.2905/2	Clip, securing Hose		2	J
C.13232	FRONT RETURN PIPE AT R.H. SIDE	79-17	1	J
	OF CYLINDER BLOCK		2	
C.4837 NS.119/4D NN.119/L C.723/A	Clip, securing Front Return Pipe Screw, Set, securing Clips to Pipe Nut, on Setscrews Washer, Shakeproof, under Nuts		2 2 2	
C.11730	HOSE, CONNECTING FRONT RE- TURN PIPE TO ELBOW ADAPTOR ON WATER PUMP	79–18	1	Fitted to Chassis No. 820001 and subs. 831140 and subs. 827194 and subs. 837628 and subs.
C.2905/1 C.2905/2	<b>Clip</b> , securing Hose to Elbow Adaptor <b>Clip</b> , securing Hose to Return Pipe		1 1	824585 and subs. 835719 and subs.
C.7631	ELBOW ADAPTOR, IN WATER PUMP,	79–19	1	
	FOR HEATER RETURN			
C.7733 NB.125/9D C.724	Gasket, under Adaptor Bolt, securing Adaptor Washer, Shakeproof, on Bolts		1 2 2	J

t No.	Description	Plate No.	No. per Unit	Remarks
1 <b>542</b> 0	CONTROL LEVER FOR HEATER	7 <b>9–2</b> 0	1	]
1 5260	KNOB, ON HEATER CONTROL Lever	79–21	1	
S.311/2H	Screw, Set, securing Knob to Control Lever		1	Fitted to Chassis No. 820001 and subs. 831140 and subs. 827194 and subs. 837628 and subs. 824585 and subs.
15554	MOUNTING BRACKET FOR CONTROL LEVER	79–22	1	835719 and subs.
.13819/2 .541/3 1667/1 S.119/4R N.119/L 23/A .10856	Screw, Set, for mounting of Control Lever to Bracket Washer, Brass, on Setscrew Nut, Self Locking, on Setscrew Screw, Set, securing Bracket to Instrument Panel Bracket Nut, on Setscrews Washer, Shakeproof, under Nuts Clamp, for Outer Cable	79–23	1 1 2 2 2 1	
<del>46</del> 07	CABLE FOR OPERATION OF WATER	79–24	1	}
606 1721	CONTROL VALVE Outer Cable, on Operating Cable Clamp Pin, for fixing of Operating Cable to Control	79–25 79–26	1 1	Fitted to Chassis No. 820001 and subs. 831140 and subs.
13/2H 7/20 02/T	Lever Screw, Set, securing Cable in Clamp Pin Nut, securing Clamp Pin to Control Lever Washer, Plain, under Nut	79–27	1 1 1	<ul> <li>827194 and subs.</li> <li>837628 and subs.</li> <li>824585 and subs.</li> <li>835719 and subs.</li> </ul>
351 352	<b>Trunnion,</b> for fixing of Inner Cable to Control Valve <b>Screw,</b> Set, securing Cable in Trunnion	79–28 79–29	1 1	J
4626	DOOR ASSEMBLY, UNDER L.H. SIDE OF DASH, FOR AIR FROM HEATER	79–30	1	)
.1 <del>4</del> 627	DOOR ASSEMBLY, UNDER R.H. SIDE	79–31	1	Fitted to Chassis No. 820001 and subs. 831140 and subs. 827194 and subs.
4702	OF DASH, FOR AIR FROM HEATER Spring, on L.H. Door	79-32	1	837628 and subs. 824585 and subs.
.14703 .10807 S.119/3R 23/A .16194	Spring, on R.H. Door Knob, on Doors Screw, Set, securing Knobs Washer, Shakeproof, on Setscrews Seal (Polyurethane) for Doors	79–33 79–34	1 2 2 2 4	835719 and subs.
19/4H /A	Screw, Set, securing Doors Washer, Shakeproof, on Setscrews		4	J

Part No.	Description	Plate No.	No. per Unit	Remarks	
BD.14607	RUBBER ELBOW, ON HEATER BOX, Carrying air to demister Boxes	79–35	4	Fitted to Chassis No. 820001 and subs. 831140 and subs. 827194 and subs. 837628 and subs. 824585 and subs. 835719 and subs.	
BD.16083	HOSE, 20¼″ LONG, BETWEEN ELBOWS AND DEMISTER BOXES	79–36	2	FITTED ONLY TO OPEN MODELS at Chassis No. 820001 and subs. 831140 and subs.	
BD.16084	HOSE, 25 <sup>3</sup> /2" LONG, BETWEEN ELBOWS AND DEMISTER BOXES	79–37	2		
BD.16081	HOSE, 15 <sup>1,"</sup> LONG, BETWEEN ELBOWS AND DEMISTER BOXES	79–36	2	FITTED TO DROP HEAD AND FIXED HEAD COUPES ONLY at Chassis No. 827194 and subs.	
BD.16083	HOSE, 20½" LONG, BETWEEN ELBOWS AND DEMISTER BOXES	79–37	2	837628 and subs. 824585 and subs. 835719 and subs.	
BD.15404	DEMISTER BOX ASSEMBLY, L.H.	79–38	1	FITTED TO DROP HEAD AND	
BD.15405 UFS.125/3R	DEMISTER BOX ASSEMBLY, R.H. Screw, Set, securing Demister Boxes to Screen Rail	79–39	1 4	at Chassis No. 827194 and subs. 837628 and subs. 824585 and subs. 835719 and subs.	
FW.104/T UFN.125/L C.724	Trim Panels Washer, Plain, on Setscrews Nut, on Setscrews Washer, Shakeproof, under Nuts		4 4 4		

